

# Smart Scale Round 6 Staff Recommendation

Policy Board Meeting February 2025

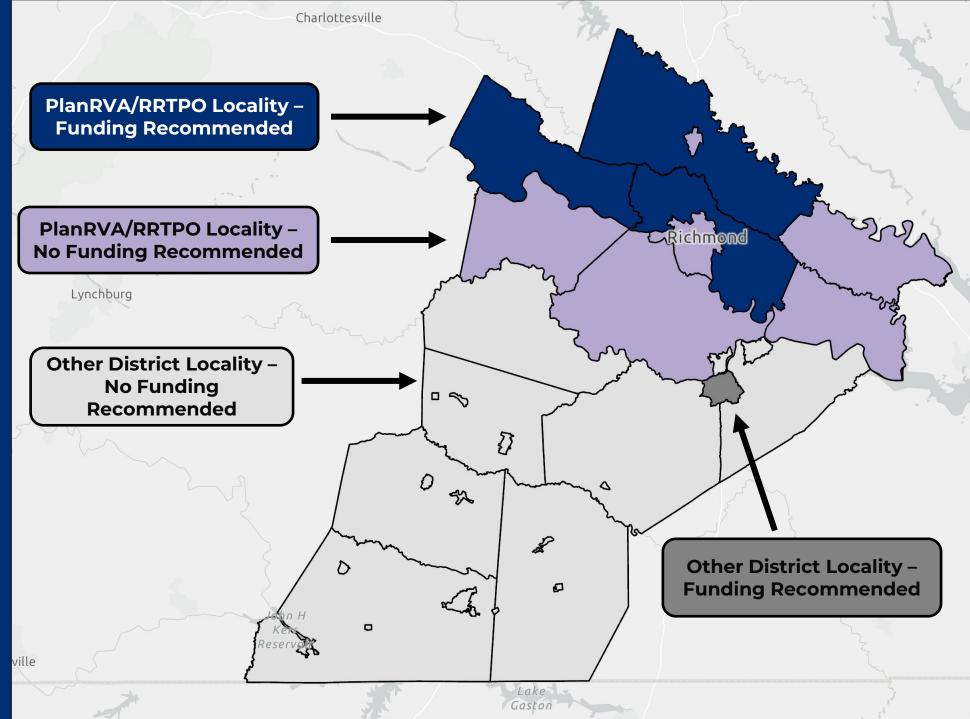
#### District Grant Program (DGP)

→ \$104M available

→ 50 eligible applications; \$923M requested

→ \$82.6M allocated in staff scenario

→ \$66.8M in PlanRVA/ RRTPO area (<u>81%</u>); 5 of 6 projects (83%)



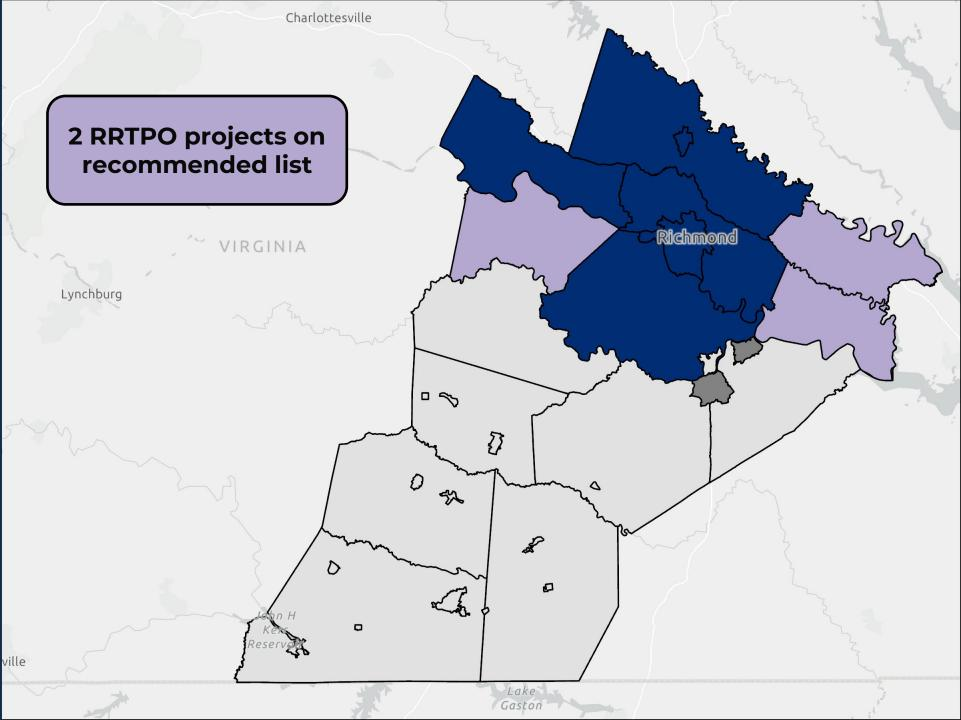
#### <u>High Priority Projects</u> <u>Program (HPPP)</u>

→ \$384M available

→ 92 eligible
applications; \$5B
requested

→ \$381M in allocated staff scenario

→ \$167.2M in PlanRVA/ RRTPO area (<u>44%</u>); 6 of 14 projects (43%)



#### Overall Round 6 Staff Recommendation

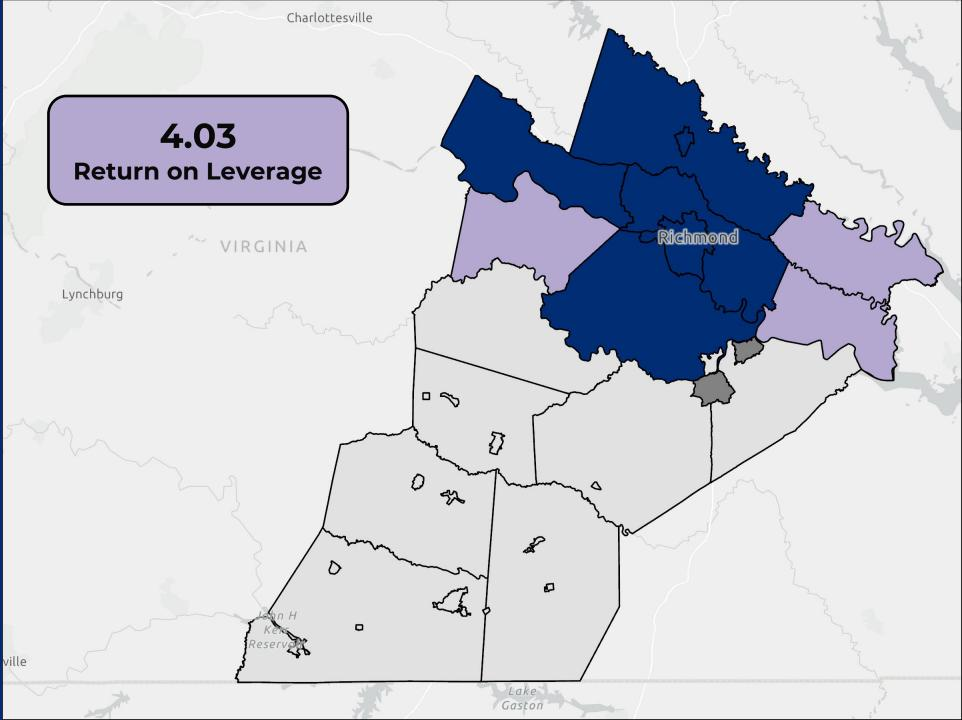
→ \$1.06B available

→ 270 eligible
applications; \$8.1B
requested

→ \$983M in allocated staff scenario

→ \$234M in PlanRVA/
RRTPO area (<u>24%</u>); 11 of
53 projects (21%)

 → \$58.1M leveraged on recommended project
→ 67% CVTA
→ 14% RRTPO





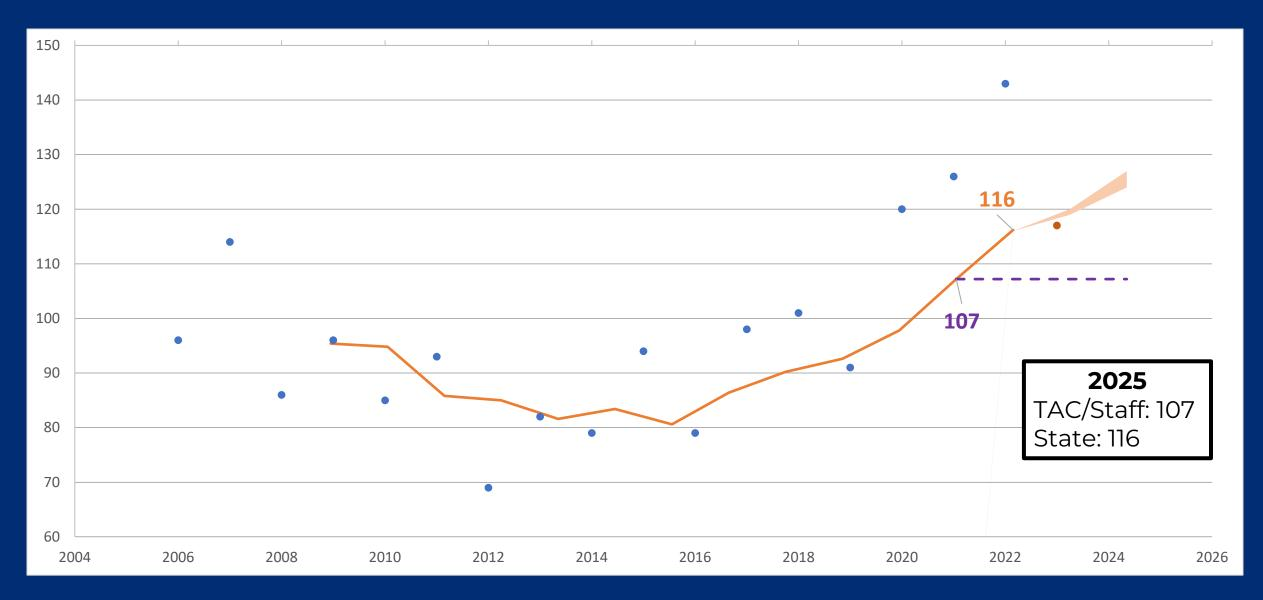
# **2025 Safety Targets**

Policy Board Meeting February 2025

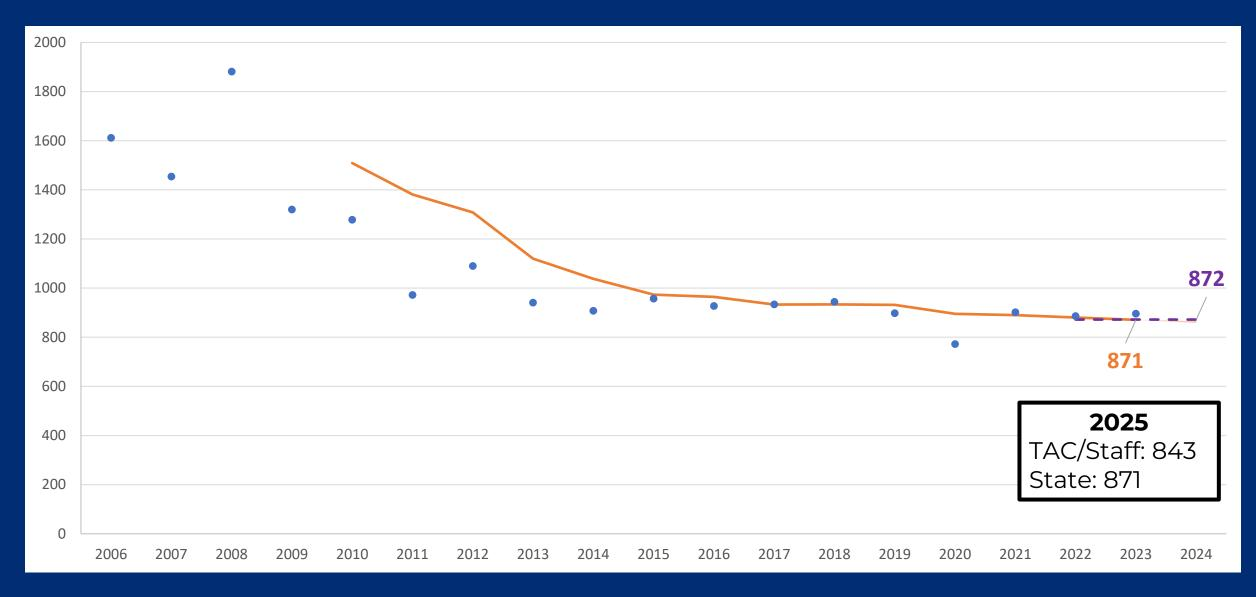
## **Performance Targets**

- Safety targets set annually
- State sets target; RRTPO can follow or set own targets
- 5-year averages; difficult to have impact on annual basis
- Performance Targets
  - -People Killed
  - –People Killed per 100M VMT
  - -People Seriously Injured
  - -People Seriously Injured per 100M VMT
  - -People Killed or Seriously Injured (non-motorized)

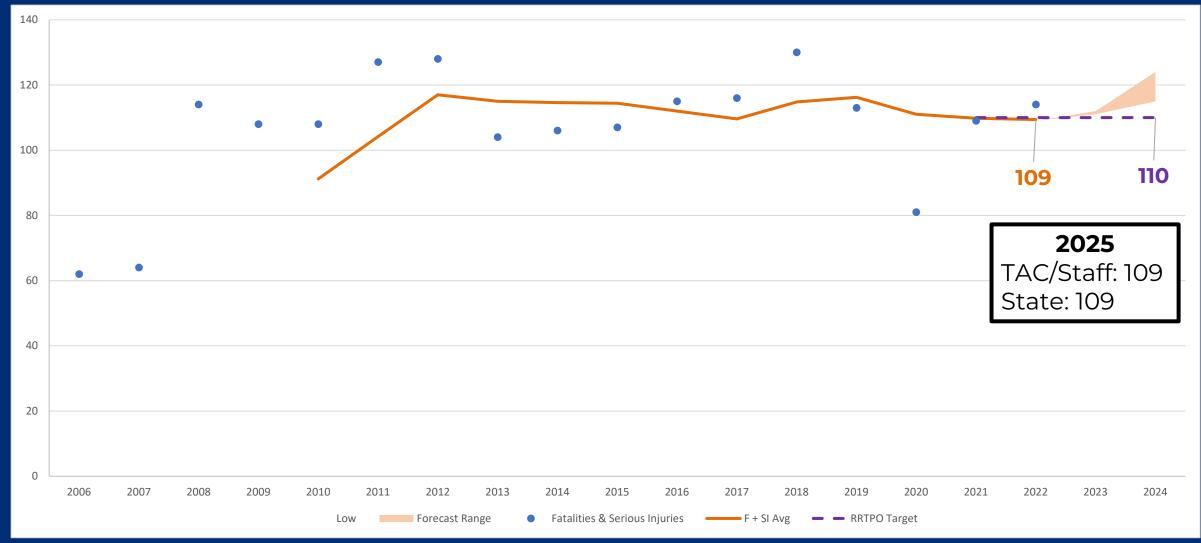
### **People Killed**



## **People Seriously Injured**



## People Killed/Seriously Injured (Non-Motorized)



### **Proposed Targets**



Performance Measure	Current Average	2025 Proposed
Killed (K)	116	107
Killed per 100M VMT	1.170	1.003
Serious Injuries (SI)	871	843
SI per 100M VMT	8.876	7.875
KSI (Non-Motorized)	109	109



#### **Requested Action**

- TAC recommends approval of 2025 safety targets
- Draft resolution on **page 44** for consideration