



# Central Virginia Transportation Authority (CVTA) Finance Committee



#### **NOTES**

This meeting is open to the public.

Members of the public are invited to attend in person or virtually. Please alert the CVTA at <a href="mailto:information@cvtava.org">information@cvtava.org</a> if electronic transmission of this meeting fails for the public. Please refer to our <a href="mailto:Statement Regarding Virtual Meeting">Statement Regarding Virtual Meeting</a> <a href="mailto:Participation by Members of the Public">Public</a> for more information.

Check out our complete <u>Public</u>

<u>Participation Guide</u> online to learn about the different ways you can stay connected and involved.

Meetings are also live streamed and archived on our YouTube Channel at **Plan RVA - YouTube.** 

Members of the public are invited to submit public comments either verbally or in writing. Written comments can be submitted through the Q&A/Chat function on Zoom by email to information@CVTAVA.org. Written comments will be read aloud or summarized during the meeting when possible and will be included in the meeting minutes. Verbal comments will be taken during the Public Comment Period on the agenda. Please indicate by raising your hand (in-person participants, where applicable) or through the Q&A/Chat functions on Zoom (virtual participants) if you would like to comment. When acknowledged by the Chairman, please clearly state your name so that it may be recorded in the meeting minutes.





e: information@cvtava.org

**p:** 804.323.2033 **w.** <u>CVTAva.org</u>

# **AGENDA**

## CVTA FINANCE COMMITTEE

Wednesday, August 14, 2024, 9:00 a.m.

PlanRVA James River Boardroom 424 Hull Street, Suite 300, Richmond, VA 23224

If you wish to participate in this meeting virtually, please register via Zoom at the following link: <a href="https://planrva-org.zoom.us/webinar/register/WN\_HB4CxqbbTsOFJI0Uy\_XdlA">https://planrva-org.zoom.us/webinar/register/WN\_HB4CxqbbTsOFJI0Uy\_XdlA</a>

| Call to Order, Welcome and Introductions (Carroll) |
|--|
| Pledge of Allegiance (Carroll)                     |
| Certification of a Quorum (Scott)                  |

#### **ADMINISTRATION**

1. Confirmation of Member Participation from a Remote Location (as needed/Carroll)

Requested action (if there are member requests to participate remotely): motion to confirm that the Carroll's decision to approve or disapprove the member(s) request to participate from a remote location was in conformance with the CVTA Policy for Remote Participation of Members; and, the voice of the remotely participating member(s) can be heard by all persons at the primary or central meeting location (voice vote).

- 2. Consideration of Amendments to the Meeting Agenda (Carroll)
- Election of CVTA Finance Committee Officers
   (Carroll/5 minutes)
   Action requested: motion to elect \_\_\_\_\_ as FY25 Chairman and \_\_\_\_\_ as FY25 Vice Chairman (voice vote).
- **4.** Approval of July 10, 2024, Meeting Minutes page 4 (Chair)

Requested action: motion to approve the CVTA Finance Committee minutes as presented (voice vote).

## 5. Open Public Comment Period

(Chair/5 minutes)

## 6. CVTA Finance Committee Chair's Report

(Chair/5 minutes)

# 7. CVTA Executive Director's Report

(15 minutes)

a. CVTA Regional Fund Interest Earnings – page 7

Information item: discussion of potential use of funds (Parsons/Longnaker)

## 8. CVTA Activities Report

(15 minutes)

- a. Financial Activities and Investment Reports (Parsons) page 8
- **b.** TAC Activities Report (Clarke)

## 9. FY24 Year-End Report and FY25 Local Allocations Plan - page 11

(Parsons/10 minutes)

Information Item: Year-end report of locality expenditures through the fourth quarter of FY 2024 and expected local allocations for FY 2025.

#### **OTHER BUSINESS**

1. Fall Line Trail - Revisions to Appendix A - Henrico County - page 19

(Parsons/10 minutes)

Requested action: Henrico County is requesting a shift in CVTA Regional funds between several of the previously funded Fall Line Trail segments.

#### 2. Chesterfield Transportation Bond Debrief

(Matt Harris, Chesterfield County/15 minutes)

Information Item: Chesterfield County will share the county's experiences with their recent transportation bond issuance.

#### 3. CVTA Finance Committee Member Comments

(Chair/5 minutes)

#### 4. Next Meeting: September 11, 2024

PlanRVA Boardroom, 424 Hull Street, Suite 300, Richmond, VA 23224 (Chair)

#### 5. Adjournment

(Chair)



e: Information@cvtava.org

**p:** 804.323.2033 **w:** <u>CVTAva.org</u>

#### CVTA FINANCE COMMITTEE MEETING MINUTES

Wednesday, July 10, 2024, 9:00 a.m.

# PlanRVA James River Boardroom 424 Hull Street, Suite 300, Richmond, VA 23224

#### **Members Present:**

| Jurisdiction/Agency                      | Member                    | Present | Absent |
|--|---------------------------|---------|--------|
| Chesterfield County                      | Kevin P. Carroll, Chair   | Χ       |        |
| Henrico County                           | Tyrone Nelson, Vice Chair | Χ       |        |
| New Kent County                          | John Moyer                | Χ       |        |
| Powhatan County                          | Steve McClung             | Χ       |        |
| City of Richmond                         | Levar Stoney              | Χ       |        |
| <b>Commonwealth Transportation Board</b> | J. Rex Davis              | X       |        |

The technology used for the CVTA Finance Committee meeting was a web-hosted service created by Zoom and YouTube Live Streaming and was open and accessible for participation by members of the public. A recording of this meeting is available on our <u>Plan RVA YouTube Channel</u>.

## Call to Order, Welcome and Introductions

Chair Kevin Carroll called the CVTA Finance Committee meeting to order at 9:00 a.m.

#### Pledge of Allegiance

Chair Carroll led the attendees in the Pledge of Allegiance.

#### **Certification of a Quorum**

Janice Scott, PlanRVA, took roll call of attendance and certified that a physical quorum was present.

#### **ADMINISTRATION**

#### 1. Confirmation of Member Participation from a Remote Location

Chair Carroll reported that one member requested approval to participate remotely:

• John Moyer, for the following reason: A temporary or permanent disability or other medical condition that prevents the member's physical attendance.

Chair Carroll announced his approval of the requests to participate remotely.

On motion by Levar Stoney, seconded by Steve McClung, the members of the Authority voted unanimously to approve the member's requests to participate from a remote location was in conformance with the CVTA Policy for Remote Participation of member; and, the voice of the remotely participating member could be heard by all persons at the primary or central meeting location (voice vote).

The quorum was updated to show the presence of the remote member.

#### 2. Consideration of Amendments to the Agenda

There were no requested amendments to the agenda.

#### 3. Approval of June 12, 2024, CVTA Finance Committee Action Meeting Minutes

On motion by Levar Stoney, seconded by Tyrone Nelson, the members of the CVTA Finance Committee voted unanimously to approve the meeting minutes as presented (voice vote).

#### 4. Open Public Comment Period

There were no public comments received and no requests to address the committee.

## 5. CVTA Finance Committee Chairman's Report

Chair Carroll did not have a formal report.

#### 6. CVTA Executive Director's Report

Chet Parsons, Executive Director, reported on the revised revenue projections and detailed the December 2023, VDOT revenue forecast.

## 7. CVTA Activities Report

## a. Financial Activities and Investment Reports

Mr. Parsons gave an overview of the monthly financial activities and investment reports and offered to answer any questions. He clarified that there has not yet been a formal discussion about where the interest earnings will be applied in the future.

## b. TAC Activities Report

Dironna Moore Clarke, CVTA TAC Chair, came forward and gave a report of the recent TAC meeting.

- The committee is recommending the following:
  - Authority approval of a letter to the Commonwealth Transportation Board outlining the following recommendations for allocation of the \$7.5 million in Fall Line funds from the 2024 Virginia General Assembly: 1. \$4.5M for the Kanawha Plaza (5A-R) project and, 2. \$3M for the Route 1 (Food Lion – Falling Creek Wayside) project.
  - Authority approval of funding for implementation of the Fall Line Trail Wayfinding; the estimated cost is \$1.1M. This includes sign fabrication, pavement markings and other aspects of wayfinding.
  - Authority approval/acceptance of the Wayfinding Plan.
- The committee is also working on the following:
  - A scope for management/maintenance of the trail.
  - A procedural document to accompany the draft deallocation policy

#### 8. Quarterly Reports (Q4)

Mr. Parsons reported that the reports will be distributed once more localities have submitted their final reports. He expects to have them available at the next Finance Committee meeting.

#### **OTHER BUSINESS**

#### 1. CVTA Bond Finance Validation

Mr. Parsons reported that Kaufman & Canoles was invited to come today and share information on bond finance validation. The presentation and issuance of bonds from the CVTA is legal and prepared should the CVTA decide to move forward with bond issuance.

Megan Martz Gilliland with Kaufman & Canoles, addressed the committee and presented information on the bond validation process.

- CVTA currently utilizes pay-as-you-go financing of regional transportation projects benefiting localities in Planning District 15.
- Virginia Code authorizes CVTA to issue revenue bonds payable from Central Virginia Transportation Fund (CVTF) revenues.
- Before CVTA issues bonds, it may consider validating its proposed bond structure.
- Validation proceedings have been taken by other regional transportation authorities (Northern Virginia Transportation Authority and Hampton Roads Transportation Accountability Commission).
- These actions would not obligate CVTA to issue any bonds but would provide the framework for future issuances and prevent future challenges to the overall financing structure.
- Any future bond issue would be subject to further review and approval by CVTA.
- Under Virginia's Public Finance Act, an issuer of bonds may file a special civil proceeding in the applicable circuit court to "validate" a bond issuance and related actions (Virginia Code Sections 15.2-2650 through 15.2-2658).
- A decree of validation constitutes a permanent injunction by any person of any action or proceeding contesting the validity of the bonds or any other matter adjudicated or which might have been called in question in such proceedings, permitting any future bonds to be sold without uncertainty about their validity.
- Next Steps:
  - o Authorize preparation of bond documents and begin commencement of arrangements to obtain validation.
  - o Finance Committee to review and approve drafts of bond documents.
  - o CVTA Board to review and approve resolutions authorizing bond documents and filing of a validation suit.
  - o There would be no actual bond issue without further review and approval of the Finance Committee and Authority.

Chair Carroll requested the presentation be given to the full Authority and noted he would like Chesterfield County staff to also be present to share Chesterfield's recent experiences in a similar process.

#### 2. CVTA Finance Committee Member Comments

There were no member comments.

#### 3. Next Meeting

The next meeting is scheduled for August 14, 2024, at 9:00 a.m. in the PlanRVA James River Board Room, 424 Hull St., Suite 300, Richmond, VA 23224 and via Zoom.

## 4. Adjournment

The meeting was adjourned at 9:51 a.m.

#### CVTA FINANCE COMMITTEE AGENDA 8/14/24; ITEM 7.-a.

## Strategies to Capitalize on Interest Income Earnings

## **Central Virginia Transportation Authority**

**BACKGROUND:** At its July 10, 2024, regular meeting, the CVTA Finance Committee discussed the excellent performance of the regional funds that have been reinvested while waiting to be programmed for project costs. Members inquired about possible options for application of those interest earnings.

After consultation with Rebecca Longnaker, Chesterfield County Treasurer and CVTA fiscal agent, the following potential actions are presented for consideration by the Authority.

- Continued reinvestment of funds with the goal of interest earnings growth
- Application of interest earnings to regionally-identified projects. With the current interest earnings at \$11.6 million (June 2024), multiple existing projects could be fully funded or partially funded
- Set aside as the Working Capital Reserve identified in the CVTA financial
  policies and procedures. The policy requires three months of the budgeted
  annual CVTA Regional Funds to be included in this reserve, which is roughly
  \$6.5 million per month. At this time there have been no funds set aside for
  the reserve.

REQUESTED ACTION: Information only

#### **CENTRAL VIRGINIA TRANSPORTATION AUTHORITY**

Tax Collections and Allocations For the Fiscal Year Ended June 30, 2024

|   |                                  |                                  |                                    | FOI THE FISCAL TEAL CHILDREN SU, 2024 |                                     |                                      |                                      |                                     |                                      |                                   |                      |                |  |  |  |  |  |
|---|----------------------------------|----------------------------------|------------------------------------|---------------------------------------|-------------------------------------|--------------------------------------|--------------------------------------|-------------------------------------|--------------------------------------|-----------------------------------|----------------------|----------------|--|--|--|--|--|
|   | June<br>Tax Activity<br>09/30/23 | July<br>Tax Activity<br>10/31/23 | August<br>Tax Activity<br>11/30/23 | September<br>Tax Activity<br>12/31/23 | October<br>Tax Activity<br>01/31/24 | November Tax<br>Activity<br>02/29/24 | December<br>Tax Activity<br>03/31/24 | January<br>Tax Activity<br>04/30/24 | February<br>Tax Activity<br>05/31/24 | March<br>Tax Activity<br>06/30/24 | YTD                  | LTD            |  |  |  |  |  |
|   |                                  |                                  |                                    |                                       | Local Distribu                      | tion Fund                            |                                      |                                     |                                      |                                   |                      |                |  |  |  |  |  |
| Receipt of Taxes:   |                                  |                                  |                                    |                                       |                                     |                                      |                                      |                                     |                                      |                                   |                      |                |  |  |  |  |  |
| Sales and Use Tax   | \$ 13,837,841                    | \$ 14,286,440                    | \$ 13,761,213                      | \$ 13,474,547                         | \$ 13,902,477                       | \$ 15,478,075                        | \$ 11,873,394                        | \$ 12,939,694                       | \$ 13,876,092                        | \$ 13,562,934                     | \$ 136,992,706       | \$ 547,443,002 |  |  |  |  |  |
| Local Fuels Tax   | 3,842,244                        | 4,369,570                        | 4,550,281                          | 5,197,880                             | 4,486,802                           | 4,231,148                            | 5,381,251                            | 4,763,923                           | 5,153,893                            | 4,030,099                         | 46,007,091           | 189,788,214    |  |  |  |  |  |
| Total Receipt of Taxes  | 17,680,085                       | 18,656,010                       | 18,311,494                         | 18,672,427                            | 18,389,279                          | 19,709,223                           | 17,254,645                           | 17,703,617                          | 19,029,985                           | 17,593,032                        | 182,999,798          | 737,231,216    |  |  |  |  |  |
| Cash Outflows & Transfers:  |                                  |                                  |                                    |                                       |                                     |                                      |                                      |                                     |                                      |                                   |                      |                |  |  |  |  |  |
| Transfers:  |                                  |                                  |                                    |                                       |                                     |                                      |                                      |                                     |                                      |                                   |                      |                |  |  |  |  |  |
| Operating Fund  | 325,048                          | -                                | -                                  | -                                     | -                                   | -                                    | -                                    | -                                   | -                                    | -                                 | 325,048              | 2,019,768      |  |  |  |  |  |
| Regional Fund   | 6,074,263                        | 6,442,722                        | 6,450,584                          | 6,580,670                             | 6,436,248                           | 6,898,228                            | 6,039,126                            | 6,196,266                           | 6,660,495                            | 6,157,561                         | 63,936,162           | 257,324,007    |  |  |  |  |  |
| Payments to GRTC  | 2,603,256                        | 2,798,402                        | 2,746,724                          | 2,800,864                             | 2,758,392                           | 2,956,383                            | 2,588,197                            | 2,655,543                           | 2,854,498                            | 2,638,955                         | 27,401,212           | 110,281,717    |  |  |  |  |  |
| Total transfers   | 9,002,567                        | 9,241,124                        | 9,197,308                          | 9,381,534                             | 9,194,640                           | 9,854,611                            | 8,627,322                            | 8,851,808                           | 9,514,992                            | 8,796,516                         | 91,662,423           | 369,625,492    |  |  |  |  |  |
| Local Distributions:  |                                  |                                  |                                    |                                       |                                     |                                      |                                      |                                     |                                      |                                   |                      |                |  |  |  |  |  |
| Ashland   | 28,669                           | 34,903                           | 30,933                             | 35,497                                | 33,312                              | 34,764                               | 29,833                               | 29,625                              | 35,607                               | 32,348                            | 325,490              | 1,248,777      |  |  |  |  |  |
| Charles City  | 39,251                           | -                                | -                                  | 22,696                                | 46,691                              | 51,433                               | 40,817                               | 43,763                              | 52,460                               | 80,902                            | 378,012              | 2,150,062      |  |  |  |  |  |
| Chesterfield  | 2,582,822                        | 2,716,292                        | 2,674,022                          | 2,709,791                             | 2,691,537                           | 2,860,908                            | 2,631,447                            | 2,668,345                           | 2,673,970                            | 2,491,548                         | 26,700,683           | 105,904,725    |  |  |  |  |  |
| Goochland   | 203,589                          | 205,763                          | 263,704                            | 259,466                               | 229,874                             | 247,323                              | 202,930                              | 200,726                             | 265,258                              | 217,094                           | 2,295,727            | 9,190,788      |  |  |  |  |  |
| Hanover   | 1,223,007                        | 1,341,443                        | 1,193,624                          | 1,358,534                             | 1,291,206                           | 1,346,945                            | 1,141,201                            | 1,144,709                           | 1,380,170                            | 1,246,928                         | 12,667,768           | 50,942,939     |  |  |  |  |  |
| Henrico   | 2,775,521                        | 3,002,053                        | 2,843,311                          | 2,813,901                             | 2,937,878                           | 3,206,706                            | 2,673,025                            | 2,765,960                           | 3,023,233                            | 2,762,230                         | 28,803,817           | 117,455,195    |  |  |  |  |  |
| New Kent  | 153,946                          | 219,171                          | 232,394                            | 251,885                               | 180,673                             | 208,777                              | 189,729                              | 190,493                             | 215,386                              | 216,512                           | 2,058,967            | 8,643,848      |  |  |  |  |  |
| Powhatan  | 195,798                          | 223,703                          | 209,877                            | 226,538                               | 217,450                             | 216,679                              | 197,638                              | 191,497                             | 219,561                              | 219,192                           | 2,117,933            | 8,254,409      |  |  |  |  |  |
| Richmond  | 1,474,916                        | 1,671,559                        | 1,666,322                          | 1,612,584                             | 1,566,018                           | 1,681,077                            | 1,520,702                            | 1,616,691                           | 1,649,347                            | 1,529,763                         | 15,988,978           | 63,814,982     |  |  |  |  |  |
| Total local distributions   | 8,677,519                        | 9,414,887                        | 9,114,187                          | 9,290,893                             | 9,194,640                           | 9,854,611                            | 8,627,322                            | 8,851,808                           | 9,514,992                            | 8,796,516                         | 91,337,375           | 367,605,725    |  |  |  |  |  |
| Local Distribution Fund ending balance                                |                                  | \$ -                             |                                    |                                       |                                     | \$ -                                 |                                      | \$ -                                |                                      | \$ -                              |                      | \$ (0)         |  |  |  |  |  |
|   |                                  |                                  |                                    | 0                                     |                                     |                                      |                                      |                                     |                                      |                                   |                      |                |  |  |  |  |  |
| Denimina halanaa lukut 0000   |                                  |                                  |                                    | Оре                                   | erating Fund                        |                                      |                                      |                                     |                                      |                                   | \$ 678,669           |                |  |  |  |  |  |
| Beginning balance, July 1, 2023 Transfer from Local Distribution Fund | \$ 325,048                       | \$ -                             | \$ -                               | \$ -                                  | ¢                                   | \$ -                                 | \$ -                                 | \$ -                                | •                                    | \$ -                              |                      |                |  |  |  |  |  |
|   | \$ 323,046                       | ъ -                              | <b>Ъ</b> -                         | <b>5</b> -                            | <b>a</b> -                          | <b>\$</b> -                          | ъ -                                  | <b>5</b> -                          | <b>a</b> -                           | <b>5</b> -                        | 325,048              |                |  |  |  |  |  |
| Prior year accounts payable   | -                                | -                                | -                                  | (4.4.4.404)                           | -                                   | (404.047)                            | (475 504)                            | (50.740)                            | (440,000)                            | -                                 | (074 447)            |                |  |  |  |  |  |
| Payment of operating costs  | - 0.000                          | 0.770                            | 4.400                              | (144,461)                             | 2.024                               | (184,017)                            | (175,564)                            | (53,743)                            | (113,632)                            |                                   | (671,417)            |                |  |  |  |  |  |
| Interest income Operating Fund ending balance                         | 2,630<br>\$ 327,678              | \$ 3,772<br>\$ 3,772             | \$ 4,102                           | 3,639<br>\$ (140,822)                 | \$ 3,634                            | 2,620<br>\$ (181,397)                | \$ (173,113)                         | 1,741<br>\$ (52,002)                | 1,365<br>\$ (112,267)                | 1,150<br>\$ 1.150                 | 27,104<br>\$ 359,404 |                |  |  |  |  |  |
| Operating Fund ending balance   | \$ 321,010                       | \$ 3,112                         | \$ 4,102                           | \$ (140,022)                          | \$ 3,034                            | \$ (161,39 <i>1</i> )                | \$ (173,113)                         | \$ (52,002)                         | \$ (112,20 <i>1</i> )                | φ 1,150                           | Φ 359,404            | :              |  |  |  |  |  |
|   |                                  |                                  |                                    | Re                                    | gional Fund                         |                                      |                                      |                                     |                                      |                                   |                      |                |  |  |  |  |  |
| Beginning balance, July 1, 2023                                       |                                  |                                  |                                    |                                       |                                     |                                      |                                      |                                     |                                      |                                   | \$ 198,993,043       |                |  |  |  |  |  |
| Transfer from Local Distribution Fund                                 | \$ 6,074,263                     |                                  |                                    | \$ 6,580,670                          | \$ 6,436,248                        | \$ 6,898,228                         | \$ 6,039,126                         | , ., ,                              | \$ 6,660,495                         |                                   | 63,936,162           |                |  |  |  |  |  |
| Payment for regional projects   | (234,759)                        |                                  | (219,126)                          | (79,657)                              | (38,698)                            | (264,855)                            | (21,182)                             | (568,971)                           | (2,525,162)                          |                                   | (4,014,904)          |                |  |  |  |  |  |
| Interest income   | 582,074                          | 632,530                          | 646,572                            | 2,335,844                             | 2,104,915                           | 1,197,867                            | 968,049                              | 898,672                             | 788,617                              | 785,087                           | 10,940,228           |                |  |  |  |  |  |
| Receivable Due from Locality  |                                  | 86,881                           | (41,561)                           | (45,321)                              | -                                   | -                                    |                                      | -                                   | _                                    |                                   | 0                    |                |  |  |  |  |  |
| Regional Fund ending balance  | \$ 6,421,578                     | \$ 7,162,133                     | \$ 6,836,469                       | \$ 8,791,536                          | \$ 8,502,465                        | \$ 7,831,241                         | \$ 6,985,993                         | \$ 6,525,968                        | \$ 4,923,950                         | \$ 6,880,154                      | \$ 269,854,529       |                |  |  |  |  |  |

#### Notes:

<sup>\*</sup> Activity month is reported. CVTA receives funds three months after the activity month.



# MONTHLY INVESTMENT REPORT

REBECCA R. LONGNAKER, CPA, MGT INVESTMENT OFFICER 424 Hull Street, Suite 300 Richmond, VA 23224 Office: 804-748-1201

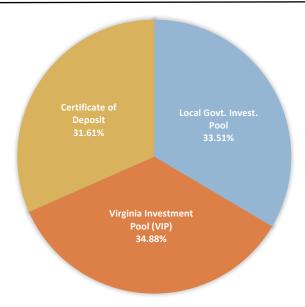
Email: longnakerr@chesterfield.gov www.chesterfield.gov/treasurer

# **JUNE 2024**

This investment report for June 2024 is presented in accordance with the Investment Policy of the Treasurer of Chesterfield County, Virginia. The objective of the policy is to obtain the highest possible yield on available financial assets, consistent with constraints imposed by safety objectives, cash flow considerations and the laws of the Commonwealth of Virginia that restrict the placement of public funds. All investments held are in compliance with this policy.

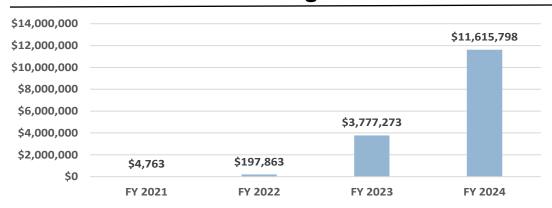
| Investments at a glance (as o        | f 6/30/2024)     |
|--------------------------------------|------------------|
| Total Book Value                     | \$269,113,933.25 |
| Average Days to Maturity             | 70               |
| Yield to Maturity 365 Day Equivalent | 5.47%            |

# **Investment Type Allocation**



| Portfolio Mix                   | Balance          |
|---------------------------------|------------------|
| Local Govt. Invest. Pool (LGIP) | \$90,166,422.60  |
| Virginia Investment Pool (VIP)  | \$93,872,285.65  |
| Federal Agency Discount         | \$0.00           |
| Federal Agency Coupon           | \$0.00           |
| Corporate Bond                  | \$0.00           |
| Commercial Paper                | \$0.00           |
| Certificate of Deposit          | \$85,075,225.00  |
| US Treasury Discount            | \$0.00           |
| Total                           | \$269,113,933.25 |

# **Cumulative Interest Earnings FY2024**



Interest earnings for fiscal year 2024 far exceed prior years. Short term yields continue to remain high to control inflation. Cash flow projections provided by the financial advisory committee will determine how long maturities may be invested.

# **Benchmark Comparisons**

The 91-Day Treasury Bill, 6-Month Treasury Bill and the Virginia Treasury Prime Liquidity are used as benchmarks for Central Virginia Transportation Authority's (CVTA) portfolio performance. The portfolio outperformed two of the yield benchmarks and two of the year over year benchmarks for the month of June. High inflation continues to keep short term yields high.

|                       | YIELD BENCHM  | ARKING   |            |
|-----------------------|---------------|----------|------------|
|                       | CURRENT YIELD | YEAR AGO | YoY CHANGE |
| Portfolio             | 5.47%         | 5.17%    | 0.30% pts  |
| 91-day T-Bill         | 5.51%         | 5.42%    | 0.09% pts  |
| 6-month T-Bill        | 5.37%         | 5.42%    | -0.05% pts |
| Va. Treas. Prime Liq. | 4.74%         | 4.34%    | 0.40% pts  |

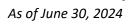
# **Compliance Report**

The Treasurer's Investment Policy specifies limits on categories of investments to obtain diversification and avoid incurring unreasonable risk inherent in over-investing in specific instruments. CVTA's Investment Portfolio is in compliance with the Treasurer's Investment Policy.

|   |                                     | Code of Virgin | ia                    | Treasu              | rer's Investmei       | nt Policy             |                  |
|---|-------------------------------------|----------------|-----------------------|---------------------|-----------------------|-----------------------|------------------|
| Investment Category                       | Maximum Authorized Maturity % Limit |                | Rating<br>Requirement | Maximum<br>Maturity | Authorized<br>% Limit | Rating<br>Requirement | June<br>Actual % |
| Local Government Investment Pool (LGIP)   | N/A                                 | 100%           | N/A                   | N/A                 | 100%                  | N/A                   | 33.51%           |
| Virginia Investment Pool Trust Fund (VIP) | N/A                                 | 100%           | N/A                   | N/A                 | 100%                  | N/A                   | 34.88%           |
| Federal Agency Discount                   | No Limit                            | 100%           | N/A                   | 5 Years             | 100%                  | N/A                   | 0.00%            |
| Federal Agency Coupon                     | No Limit                            | 100%           | N/A                   | 5 Years             | 100%                  | N/A                   | 0.00%            |
| Corporate Bonds                           | 5 Years                             | 100%           | AA/Aa                 | 5 Years             | 100%                  | AA/Aa                 | 0.00%            |
| Commercial Paper                          | 270 Days                            | 35%            | A1/P1/F1/D1           | 270 Days            | 35%                   | A1/P1/F1/D1           | 0.00%            |
| Certificate of Deposit                    | 5 Years                             | 100%           | A1/P1/AA/Aa           | 5 Years             | 100%                  | A1/P1/AA/Aa           | 31.61%           |
| U.S. Treasury Discount                    | No Limit                            | 100%           | N/A                   | 5 Years             | 100%                  | N/A                   | 0.00%            |

# **Understanding Key Investment Terms**

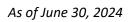
| Local Government<br>Investment Pool (LGIP)   | A State-administered fund that enables governmental entities to realize the economies of large-scale investing and professional funds management.   |
|--|---|
| Virginia Investment Pool<br>Trust Fund (VIP) | A fund, administered by the Virginia Municipal League (VML) and Virginia Association of Counties (VACo), that provides political subdivisions of the Commonwealth of Virginia the ability to pool their funds and invest under the direction and daily supervision of a professional fund manager.        |
| Federal Agency Discount                      | Fixed income government agency obligations priced below par and maturing in more than one year.   |
| Federal Agency Coupon                        | Fixed income government agency obligations with a stated interest rate and maturing in more than one year.  |
| Corporate Bonds                              | Corporate Bonds are debt securities issued by publicly-held corporations to raise money for expansion or other business needs with a rating from at least two agencies of Aa by Moody's Investor Service, Inc., AA by Standard and Poors, Inc. or AA by Fitch, and a maturity of no more than five years. |
| Commercial Paper                             | "Prime Quality" paper with a maturity of 270 days or less and rated at least prime 1, A-1, or F-1 by the major credit rating agencies.  |
| Certificate of Deposit                       | Negotiable certificates of deposits of domestic banks and domestic offices of foreign banks with a rating of at least A-1 or P-1 for maturities one year or less, and AA or Aa for maturities over one year and not exceeding five years.   |
| U.S. Treasury Discount                       | Fixed income government securities priced below par and maturing in less than one year.   |





|              |              | er<br>Project Name                                      |                |                    |           | Previous CVTA |      |           |         | E         | xpenditures |      |           |         |           | CVTA Expenditure |
|--------------|--------------|---|----------------|--------------------|-----------|---------------|------|-----------|---------|-----------|-------------|------|-----------|---------|-----------|------------------|
| Jurisdiction | UPC or other |   | Funding Source | CVTA Appropriation |           | Cymandituras  | FY24 |           | Q1 FY24 | Q         | 2 FY24      | Q3 F | Y24       | Q4 FY24 |           | LTD              |
| Ashland      | NA           | Fairground Rd/Maidens Rd Roundabout                     | Multiple       | \$ 2               | 2,000,000 |               | \$   | -         |         |           |             |      |           |         |           | \$ -             |
| Chesterfield | 11187C1      | Unallocated   | Multiple       | \$ 3               | 3,081,458 |               | \$   | -         |         |           |             |      |           |         |           | \$ -             |
| Chesterfield | 11817C1      | Nash Road   | Multiple       | \$ 10              | 0,000,000 | \$ 296,877    | \$   | 1,563,250 |         |           |             |      |           | \$      | 1,563,250 | \$ 1,860,127     |
| Chesterfield | 11831C2      | Woolridge Road  | Multiple       | \$ 6               | 5,916,000 | \$ 358,052    | \$   | -         |         |           |             |      |           |         |           | \$ 358,052       |
| Chesterfield | 11891C1      | Otterdale Widening                                      | Multiple       | \$ 5               | 5,927,464 | \$ 5,927,464  | \$   | -         |         |           |             |      |           |         |           | \$ 5,927,464     |
| Chesterfield | 11948C1      | Otterdale Drainage                                      | Multiple       | \$ 1               | 1,400,000 |               | \$   | 722,652   |         |           |             |      |           | \$      | 722,652   | \$ 722,652       |
| Chesterfield | 11960C1      | Woolridge Road  | CVTA           | \$ 12              | 2,450,000 | \$ 1,023,185  | \$   | 393,366   | \$ 3    | 88,480 \$ | 270,628     | \$   | 36,575    | \$      | 47,683    | \$ 1,416,551     |
| Chesterfield | 11963C1      | Powhite Parkway Extension                               | CVTA           | \$ 43              | 3,099,735 | \$ 1,892,955  | \$   | 68,653    |         | \$        | 24,581      | \$   | 10,703    | \$      | 33,369    | \$ 1,961,608     |
| Chesterfield | 11964C1      | Centralia Road/Old Wrexham Road                         | CVTA           | \$ 5               | 5,000,000 | \$ 214,283    | \$   | 29,397    |         | \$        | 5,995       | \$   | 4,772     | \$      | 18,630    | \$ 243,680       |
| Chesterfield | 11965C1      | Route 10  | CVTA           | \$                 | 450,000   | \$ 399,405    | \$   | 18,384    |         | \$        | 11,737      |      |           | \$      | 6,647     | \$ 417,789       |
| Chesterfield | 11965C2      | Route 10  | CVTA           | \$ 10              | 0,813,500 |               | \$   | 220,697   |         |           |             | \$   | 14,839    | \$      | 205,858   | \$ 220,697       |
| Chesterfield | 11966C1      | I-95/Willis Road Interchange                            | CVTA           | \$ 2               | 2,000,000 | \$ 831,461    | \$   | 15,268    |         | \$        | 5,041       | \$   | 2,000     | \$      | 8,227     | \$ 846,729       |
| Chesterfield | 12037C1      | 360 at Turner Rd Ped Improvement                        | CVTA           | \$ 2               | 2,400,000 |               | \$   | 51,635    |         |           |             | \$   | 3,404     | \$      | 48,231    | \$ 51,635        |
| Chesterfield | 12062C1      | Route 60 Village Enhancement                            | CVTA           | \$ 4               | 4,000,000 |               | \$   | 10,788    |         |           |             | \$   | 5,526     | \$      | 5,262     | \$ 10,788        |
| Goochland    | NA           | CVTA Application Assistance                             | CVTA           | \$                 | 34,000    |               | \$   | 34,000    | \$ 3    | 34,000    |             |      |           |         |           | \$ 34,000        |
| Goochland    | NA           | Smart Scale Application Assistance                      | CVTA           | \$                 | 167,557   |               | \$   | 167,557   |         | \$        | 167,557     |      |           |         |           | \$ 167,557       |
| Goochland    | NA           | BLA for Fairground Rd Extension                         | CVTA           | \$                 | 2,000     |               | \$   | 2,000     |         | \$        | 750         | \$   | 360       | \$      | 890       | \$ 2,000         |
| Goochland    | NA           | Bridge Replacement Analysis                             | CVTA           | \$                 | 36,000    |               | \$   | 36,000    |         |           |             |      |           | \$      | 36,000    | \$ 36,000        |
| Goochland    | NA           | Rockville Rd Concepts                                   | CVTA           | \$                 | 11,285    |               | \$   | 8,452     |         |           |             | \$   | 1,847     | \$      | 6,605     | \$ 8,452         |
| Goochland    |              | Transportation Project Priority Update                  | CVTA           | \$ 4               | 42,518.00 |               | \$   | -         |         |           |             |      |           |         |           | \$ -             |
| Goochland    | NA           | Smart Scale Application Assistance                      | CVTA           | \$                 | 4,000     |               | \$   | -         |         |           |             |      |           |         |           | \$ -             |
| Goochland    | NA           | Rte 522 Crosswalk Study                                 | CVTA           | \$                 | 19,293    |               | \$   | 12,620    |         |           |             | \$   | 12,620    |         |           | \$ 12,620        |
| Goochland    | NA           | Bulldog Way Improvements                                | Multiple       | \$ 2               | 2,000,000 |               | \$   | -         |         |           |             |      |           |         |           | \$ -             |
| Goochland    | 123290       | Oilville Rd/I-64 Interchange                            | Multiple       | \$                 | 662,957   |               | \$   | 417,500   |         |           |             |      |           | \$      | 417,500   | \$ 417,500       |
| Goochland    |              | Fairground Rd/Maidens Rd Roundabout                     | Multiple       | \$ 2,00            | 00,000.00 |               | \$   | -         |         |           |             |      |           |         |           | \$ -             |
| Hanover      | 13551        | Rt. 360 / Lee Davis Rd                                  | Multiple       | \$ 7               | 7,800,000 | \$ 9,157      | \$   | 5,669,773 | \$ 5    | 51,427 \$ | 16,907      | \$   | 4,429,760 | \$      | 1,171,679 | \$ 5,678,930     |
| Hanover      | NA           | Rt. 301   | CVTA           | \$ 5               | 5,000,000 | \$ 149,536    | \$   | 2,690     | \$      | 2,018 \$  | 673         | \$   | -         | \$      | -         | \$ 152,226       |
| Hanover      | NA           | Rt. 1 / Rt. 30  | CVTA           | \$ 1               | 1,465,570 | \$ 220,767    | \$   | 93,507    | \$ 2    | 22,938 \$ | 27,941      | \$   | 34,271    | \$      | 8,357     | \$ 314,274       |
| Hanover      | NA           | Lewistown Rd / Ashcake Rd                               | CVTA           | \$ 6               | 5,785,000 | \$ 513,381    | \$   | 190,926   | \$ 7    | 75,652 \$ | 61,765      | \$   | 50,589    | \$      | 2,921     | \$ 704,307       |
| Hanover      | NA           | Rt. 360 / Cold Harbor Rd / Atlee Rd                     | CVTA           | \$ 5               | 5,660,000 | \$ 282,444    | \$   | 128,621   | \$ 9    | 92,385 \$ | 17,011      | \$   | 10,233    | \$      | 8,992     | \$ 411,065       |
| Hanover      | 109260       | Pole Green Rd   | Multiple       | \$ 22              | 2,140,000 | \$ -          | \$   | -         | \$      | -         |             |      |           |         |           | \$ -             |
| Hanover      | 121732       | Creighton Rd-Pkwy / Walnut Grove Rd                     | CVTA           | \$ 2               | 2,855,000 | \$ 117,166    | \$   | 350,473   | \$ 14   | 18,999 \$ | 77,401      | \$   | 84,710    | \$      | 39,363    | \$ 467,639       |
| Hanover      | 115195       | Atlee Station Rd (Ph. 2)                                | Multiple       | \$ 5               | 5,000,000 | \$ -          | \$   | -         | \$      | -         |             |      |           |         |           | \$ -             |
| Hanover      | NA           | Greenwood Church Rd/Blanton Rd/Ashland<br>Rd/Ashcake Rd | CVTA           |                    | 7,499,000 |               | \$   | 86,795    | \$      | - \$      | -           | \$   | 12,254    | \$      | 74,541    | \$ 86,795        |
| Hanover      | NA           | Rt. 54 / Goddins Hill Rd                                | Multiple       | \$ 5               | 5,052,000 | \$ -          | \$   | -         | \$      | - \$      | -           | \$   | -         | \$      | -         | \$ -             |
| Hanover      | 121401       |   | Multiple       |                    | 4,795,770 |               | \$   | -         | \$      | - \$      | -           | \$   | -         | \$      | -         | \$ -             |

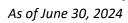
Page 1 of 5 DRAFT





|                    |                |   |                |                    | Previous CVTA  |          |           |   | Expenditures                          |              |         |           | CVTA Expenditures                     |
|--------------------|----------------|---|----------------|--------------------|----------------|----------|-----------|---|---------------------------------------|--------------|---------|-----------|---------------------------------------|
| Jurisdiction       | UPC or other   | Project Name  | Funding Source | CVTA Appropriation | - Fymanditures | FY24     |           | Q1 FY24                                 | Q2 FY24                               | Q3 FY24      | Q4 FY24 |           | LTD                                   |
| Hanover            | NA             | Creighton Rd  | CVTA           | \$ 4,217,000       | \$ -           | \$       | -         | \$ -                                    | \$ -                                  | \$ -         | \$      | - :       | \$ -                                  |
| Hanover            | NA             | Atlee Rd / Mechanicsville Elementary School         | CVTA           | \$ 1,822,000       | \$ -           | \$       | -         | \$ -                                    | \$ -                                  | \$ -         | \$      | - :       | \$ -                                  |
| Hanover            | NA             | Meadowbridge Rd / Atlee Rd                          | CVTA           | \$ 15,000,000      | \$ -           | \$       | -         | \$ -                                    | \$ -                                  | \$ -         | \$      | - :       | \$ -                                  |
| Hanover            | NA             | Pouncey Tract Rd / Ashland Rd                       | CVTA           | \$ 10,000,000      | \$ -           | \$       | -         | \$ -                                    | \$ -                                  | \$ -         | \$      | - :       | \$ -                                  |
| Hanover            | NA             | Route 360 / Walnut Grove Rd                         | CVTA           | \$ 10,000,000      | \$ -           | Ś        | -         | \$ -                                    | \$ -                                  | \$ -         | Ś       | - :       | \$ -                                  |
| Hanover            | NA             | ·   | CVTA           | \$ 35,000,000      |                | \$       | _         | \$ -                                    | \$ -                                  | \$ -         | \$      | - :       | \$ -                                  |
| Hanover            | NA             | Project Development                                 | CVTA           | \$ 450,000         | \$ -           | \$       | -         | \$ -                                    | \$ -                                  | \$ -         | \$      | - !       | \$ -                                  |
| Hanover            | 120331         | Trench Widen & Paving Rehab (Various Routes)        | CVTA           | \$ 42,000,000      | \$ 2,677,158   | \$ 2     | 2,677,158 | \$ -                                    | \$ -                                  | \$ -         | \$      | 2,677,158 | \$ 5,354,315                          |
| Hanover            | NA             | Bike/Ped. Improvements                              | CVTA           | \$ 1,046,000       | \$ -           | \$       | -         | \$ -                                    | \$ -                                  | \$ -         | \$      | - :       | \$ -                                  |
| Hanover            | NA             | Paper Steets - Paving & Maintenance                 | CVTA           | \$ 150,000         | \$ 24,662      | \$       | 4,755     | \$ -                                    | \$ -                                  | \$ 4,755     | \$      | - :       | \$ 29,417                             |
| Hanover            | NA             | Economic Development Road Improvements              | CVTA           | \$ 12,000,000      | \$ -           | \$       | -         | \$ -                                    | \$ -                                  | \$ -         | \$      | - !       | \$ -                                  |
| Hanover            | NA             | Railroad X-ing Safety Improvements                  | Multiple       | \$ 100,000         | \$ -           | \$       | -         | \$ -                                    | \$ -                                  | 7            | \$      | - !       | \$ -                                  |
| Hanover            | NA             |   | Multiple       | \$ 1,000,000       |                | \$       | -         | \$ -                                    | \$ -                                  | \$ -         | \$      |           | \$ -                                  |
| Hanover            | 121413         |   | Multiple       | \$ 51,000          | \$ 8,542       | \$       | 12,781    | \$ 3,902                                | \$ 245                                | \$ 6,505     | \$      | 2,129     | \$ 21,323                             |
| Hanover            | NA             | Rt. 301 & Hanover Courthouse TAP Application        | CVTA           | \$ 7,860           | \$ -           | \$       | 7,860     | \$ 7,860                                | \$ -                                  | \$ -         | \$      | - :       | \$ 7,860                              |
| Hanover            | NA             | Rt. 1 /Old Ridge Rd Traffic Signal Warrant Analysis | CVTA           | \$ 3,959           | \$ 2,339       | \$       | 1,188     | \$ 1,188                                | \$ -                                  | \$ -         | \$      | - :       | \$ 3,527                              |
| Hanover            | NA             | Engineering Support FTE                             | CVTA           | \$ 1,000,000       | \$ -           | \$       | -         | \$ -                                    | \$ -                                  | \$ -         | \$      | - :       | \$ -                                  |
| Hanover            | NA             | 0   | CVTA           |                    | \$ -           | \$       | 4,500     |   |                                       |              | \$      | 4,500     | \$ 4,500                              |
| Henrico            | 09487          | , , , ,   | CVTA           | Grouped            | \$ 20,363      |          | 121,667   |   |                                       |              | + -     | 11,140    | •                                     |
| Henrico            | 08757          | ·   | CVTA           | \$ 4,750,000       |                |          | 241,002   |   |                                       |              |         | 50,618    | · · · · · · · · · · · · · · · · · · · |
| Henrico            | 08924          |   | CVTA           | Grouped            | \$ 465,031     | \$       | 10,640    |   |                                       |              |         | 4.700     | \$ 475,671                            |
| Henrico<br>Henrico | 08830<br>01047 |   | CVTA<br>CVTA   | Grouped \$ 120,000 | \$ 200,101     | <u>ې</u> | 110,274   | \$ 43,151                               | \$ 51,329                             | \$ 11,094    | \$      | 4,700     | \$ 110,274<br>\$ 200,101              |
| Henrico            | 09102          |   | CVTA           | \$ 2,000,000       |                |          | -         |   |                                       |              |         |           | \$ (28,945)                           |
| <br>Henrico        | 08893          | Church Road Sidewalks (2)                           | CVTA           | Grouped            |                | Ś        | 305,690   | \$ 303,926                              | \$ 1,764                              |              |         |           | \$ 305,690                            |
| Henrico            | 09032          |   | CVTA           | \$ 4,190,000       | \$ 549,892     | \$       | 257,751   | · , , , , , , , , , , , , , , , , , , , | · · · · · · · · · · · · · · · · · · · | <u> </u>     | Ś       | 76,218    |                                       |
| Henrico            | 06837          | ·   | CVTA           | \$ 15,655,300      |                |          | 351,957   |   |                                       |              | +       | 203,315   | ·                                     |
| Henrico            | 09389          | Countywide Pedestrian Intersection                  | CVTA           | Grouped            | ·              | \$       | -         | ·                                       | ·                                     |              |         |           | \$ -                                  |
| Henrico            | 09055          | ·   | CVTA           | \$ 2,250,000       | \$ 879,657     | \$ 2     | 2,598,260 | \$ 434,215                              | \$ 605,368                            | \$ 906,991   | \$      | 651,685   | \$ 3,477,917                          |
| Henrico            | 09054          | Countywide Structural Calming                       | CVTA           | \$ 2,250,000       |                |          | 2,051,077 |   |                                       |              |         | 232,303   |                                       |
| Henrico            | 00985          | <u>'</u>  | CVTA           | \$ 4,650,891       |                | \$ 9     | 9,276,608 | \$ 2,949,570                            | \$ 1,146,091                          | \$ 2,636,590 | \$      | 2,544,356 | \$ 9,276,608                          |

Page 2 of 5 DRAFT





|              |              |  |                |                    | Previous CVTA |            |               | Expenditures |            |            | _ CVTA Expenditures |
|--------------|--------------|--|----------------|--------------------|---------------|------------|---------------|--------------|------------|------------|---------------------|
| Jurisdiction | UPC or other | Project Name   | Funding Source | CVTA Appropriation | Expenditures  | FY24       | Q1 FY24       | Q2 FY24      | Q3 FY24    | Q4 FY24    | LTD                 |
| Henrico      | 9602         | Crosswalk Route 5 at First Colonial Parkway (2)          | CVTA           | Grouped            |               | \$ 10,8    | 28            |              | \$ 10,828  |            | \$ 10,828           |
| Henrico      | 09036        | Darbytown Rd/Turner Rd Modular<br>Roundabout             | CVTA           | \$ 500,000         |               | \$ 538,3   | 93            | \$ 434,766   | \$ 103,627 | ,          | \$ 538,393          |
| Henrico      | 9597         | Darbytown Rd Pedestrian Improvements                     | CVTA           | Grouped            |               | \$ 151,9   | 70            | \$ 639       | \$ 117,969 | \$ 33,362  | \$ 151,970          |
| Henrico      | 09489        | Doran Roundabout(2)                                      | CVTA           | Grouped            | \$ 27,918     | \$ 132,9   | 58 \$ 85,879  |              | \$ 10,070  | \$ 37,009  | \$ 160,876          |
| Henrico      | 08481        | East Laburnum Sidewalk(2)                                | CVTA           | Grouped            |               | \$ 164,8   | 73 \$ 78,082  | \$ 26,715    | \$ 38,031  | \$ 22,046  | \$ 164,873          |
| Henrico      | 9526         | East Laburnum Ave Pedestrian Improvements                | CVTA           | Grouped            |               | \$ 89,8    | 34            | \$ 4,225     | \$ 54,502  | \$ 31,107  | \$ 89,834           |
| Henrico      | 09450        | Eastridge Road Sidewalk (2)                              | CVTA           | Grouped            | \$ 11,517     | \$ 47,6    | 47            | \$ 19,318    |            | \$ 28,329  | \$ 59,164           |
| Henrico      | 09015        | Fall Line Trail  | CVTA           | \$ 7,630,000       | \$ 2,319,818  | \$ 1,809,8 | 90 \$ 402,123 | \$ 651,704   | \$ 275,174 | \$ 480,889 | \$ 4,129,708        |
| Henrico      | 09501        | Forest Avenue Pedestrian Improvements (2)                | CVTA           | Grouped            |               | \$ 23,4    | 19 \$ 11,510  | \$ 8,697     | \$ 2,551   | \$ 661     | . \$ 23,419         |
| Henrico      | 08997        | Four Mile Creek (Restrooms)                              | CVTA           | \$ 314,700         | \$ 414,646    | \$         | -             |              |            |            | \$ 414,646          |
| Henrico      | 08784        | Gaskins Rd/Quicoccasin Rd                                | CVTA           | \$ 200,000         | )             | \$         | -             |              |            |            | \$ -                |
| Henrico      | 08824        | Gaskins Road Sidewalk                                    | CVTA           | \$ 200,000         | )             | \$         | -             |              |            |            | \$ -                |
| Henrico      | 08366        | Gay Avenue Sidewalk                                      | CVTA           | \$ 1,210,000       | \$ 190,639    | \$         | -             |              |            |            | \$ 190,639          |
| Henrico      | 09460        | Glen Allen HS Intersection Improvements (2)              | CVTA           | Grouped            | \$ 22,300     | \$ 38,1    | 03            | \$ 9,217     | \$ 28,885  |            | \$ 60,403           |
| Henrico      | 08996        | Glover Park Access Road                                  | CVTA           | \$ 3,680,000       | \$ 142,708    | \$ 114,6   | 96 \$ 87,538  | \$ 8,986     | \$ 10,476  | \$ 7,697   | \$ 257,404          |
| Henrico      | 09570        | Greenwood Glen and Magnolia Ridge<br>Connector Trail (2) | CVTA           | Grouped            |               | \$ 101,2   | 21 \$ 727     | \$ 4,057     | \$ 47,688  | \$ 48,750  | \$ 101,221          |
| Henrico      | 06633        | Greenwood Road Improvements                              | CVTA           | \$ 1,325,000       | \$ 256,329    | \$ 136,7   | 56 \$ 52,940  | \$ 17,510    | \$ 6,066   | \$ 60,240  | \$ 393,085          |
| Henrico      | 09439        | GRTC Bus Stop Improvements (2)                           | CVTA           | Grouped            | \$ (11,725)   | \$ 21,4    | 70            | \$ 21,470    |            |            | \$ 9,745            |
| Henrico      | 09034        | Horsepen Rd/Glenside Drive                               | CVTA           | \$ 590,000         | •             |            | 81 \$ 70,481  | ·            |            |            | \$ 1,233,589        |
| Henrico      | 8756         |  | CVTA           | ,                  | , ,           | \$ 27,8    | - '           |              |            | \$ 27,868  |                     |
| Henrico      | 09227        | Kingsridge Parkway Pedestrian                            | CVTA           | \$ 700,000         | )             |            | 84 \$ 216     | \$ 51,668    | \$ 42,795  |            |                     |
| Henrico      | 9424         | Laburnum Avenue Rte 5 Intersection Improvements          | CVTA           |                    |               | \$ 1,8     | 41            |              |            | \$ 1,841   | \$ 1,841            |
| Henrico      | 09440        | •  | CVTA           | Grouped            | \$ 100,979    | \$ 355,8   | 00 \$ 51,327  | \$ 109,568   | \$ 107,205 | \$ 87,699  | \$ 456,779          |
| Henrico      | 08164        |  | CVTA           | \$ 16,010,000      |               |            |               |              |            |            |                     |
| Henrico      | 09388        | Maude Trevette Elementary Sidewalk (2)                   | CVTA           | Grouped            | \$ 48,693     | \$ 65,6    | 80 \$ 1,661   | \$ 18,706    | \$ 2,422   | \$ 42,890  | \$ 114,373          |
| Henrico      | 09500        | Mayland Safety Improvements (2)                          | CVTA           | Grouped            |               | \$ 10,2    | 60            | \$ 4,352     |            | \$ 5,908   | \$ 10,260           |
| Henrico      | 09106        | Messer Road Trail  | CVTA           | \$ 400,000         | 58,951        | \$ 121,8   | 38 \$ 33,855  | \$ 73,614    | \$ 1,892   | \$ 12,477  | \$ 180,789          |
| Henrico      | 09287/09267  | Mill Road Improvements                                   | CVTA           | \$ 750,000         | 2,724,028     | \$ 316,5   | 56 \$ 315,631 | \$ 925       | i          |            | \$ 3,040,584        |
| Henrico      | 9596         | Mt Olive Road Realignment                                | CVTA           | Grouped            |               | \$ 104,2   |               | \$ 3,367     | \$ 35,844  | \$ 65,073  | \$ 104,284          |
| Henrico      | 09035        |  | CVTA           | \$ 750,000         | \$ 60,459     | \$ 299,1   | 22 \$ 213,001 | \$ 1,198     | \$ 84,860  | \$ 63      | \$ 359,581          |
| Henrico      | 09522        | N. Laburnum Avenue Ped & Transit Improvments (2)         | CVTA           | Grouped            |               | \$ 220,9   | 01 \$ 2,352   | \$ 116,026   | \$ 65,112  | \$ 37,411  | \$ 220,901          |
| Henrico      | 9387         |  | CVTA           | Grouped            |               | \$ 4,6     | 69            | \$ 4,669     |            |            | \$ 4,669            |
| Henrico      | 09449        | <del> </del>   | CVTA           | Grouped            | \$ 9,478      | 1          | 90 \$ 54,557  |              |            | \$ 31,087  |                     |

Page 3 of 5 DRAFT

As of June 30, 2024



|              |              |   |                |                    | Previous CVTA | Expenditures |           |    |           |              |         |           |         |           |     | A Expenditures |
|--------------|--------------|---|----------------|--------------------|---------------|--------------|-----------|----|-----------|--------------|---------|-----------|---------|-----------|-----|----------------|
| Jurisdiction | UPC or other | Project Name  | Funding Source | CVTA Appropriation | Expenditures  | FY2          | FY24      |    | FY24      | Q2 FY24      | Q3 FY24 |           | Q4 FY24 |           | LTD |                |
| Henrico      | 9614         | Nuckols Trail   | CVTA           | Grouped            |               | \$           | 51,664    |    |           | \$ 4,000     | )       |           | \$      | 47,664    | \$  | 51,664         |
| Henrico      | 08478        | Nuckols Road Left Turn Land Phase II                          | CVTA           | \$ 550,000         | \$ 2,794      | \$           | -         |    |           |              |         |           |         |           | \$  | 2,794          |
| Henrico      | 09490        | Nuckols Road Pedestrian Improvements (2)                      | CVTA           | Grouped            |               | \$           | 83,249    | \$ | 1,015     |              | \$      | 58,603    | \$      | 23,631    | \$  | 83,249         |
| Henrico      | 09437        | Parham Road Intersection Improvements (2)                     | CVTA           | Grouped            | \$ 72,012     | \$           | 143,433   | \$ | 72,243    | \$ 29,917    | \$      | 15,990    | \$      | 25,282    | \$  | 215,445        |
| Henrico      | 09284        | Pavement Reclamation  | CVTA           | \$ 3,000,000       |               | \$           | 3,028,848 | \$ | 789,618   | \$ 1,797,926 | 5 \$    | 307,819   | \$      | 133,485   | \$  | 3,028,848      |
| Henrico      | 09107        | Raintree Drive Sidewalk                                       | CVTA           | \$ 130,000         | \$ 42,131     | \$           | 27,920    | \$ | 2,100     | \$ 5,050     | \$      | 20,770    |         |           | \$  | 70,051         |
| Henrico      | 28001        | Richmond-Henrico Turnpike                                     | CVTA           | Grouped            |               | \$           | 688,981   |    |           |              | \$      | 688,981   |         |           | \$  | 688,981        |
| Henrico      | 611          | Sadler Road   | CVTA           |                    |               | \$           | 205,167   |    |           |              |         |           | \$      | 205,167   | \$  | 205,167        |
| Henrico      | 08882        | Sadler Place Roundabout                                       | CVTA           | \$ 600,000         | \$ 46,495     | \$           | -         |    |           |              |         |           |         |           | \$  | 46,495         |
| Henrico      | 09288        | Sadler Road/Sadler Place Improvements                         | CVTA           | \$ 3,825,000       |               | \$           | 160,610   | \$ | 49,902    | \$ 70,978    | \$ \$   | 30,300    | \$      | 9,430     | \$  | 160,610        |
| Henrico      | 08163        | Safety Studies  | CVTA           | \$ 2,025,264       | \$ 631,614    | \$           | 1,909,563 | \$ | 277,791   | \$ 315,998   | \$      | 284,507   | \$      | 1,031,267 | \$  | 2,541,177      |
| Henrico      | 08150        | Short Pump Area/ North Gayton Interchange Study               | CVTA           | \$ 600,000         | \$ 131,612    | \$           | -         |    |           |              |         |           |         |           | \$  | 131,612        |
| Henrico      | 9594         | St Charles Road Extension                                     | CVTA           | Grouped            |               | \$           | 261,200   |    |           | \$ 45,110    | ) \$    | 55,318    | \$      | 160,773   | \$  | 261,200        |
| Henrico      | 08276        | St Claire Lane Sidewalk                                       | CVTA           | \$ 2,300,000       | \$ 1,358,031  | \$           | 835,604   | \$ | 210,865   | \$ 624,739   | )       |           |         |           | \$  | 2,193,635      |
| Henrico      | 09493        | Staples Mill & Old Staples Mill Intersection Improvements (2) | CVTA           | Grouped            | \$ 25,314     | \$           | 51,231    | \$ | 29,334    | \$ 14,908    | \$ \$   | 6,989     |         |           | \$  | 76,545         |
| Henrico      | 09488        | Staples Mill Sidewalk (2)                                     | CVTA           | Grouped            | \$ 58,755     | \$           | 15,704    | \$ | 15,704    |              |         |           |         |           | \$  | 74,459         |
| Henrico      | 9566         | Staples Mill Road Pedestrian Improvements                     | CVTA           | Grouped            |               | \$           | 144,175   |    |           | \$ 38,917    | \$      | 47,239    | \$      | 58,020    | \$  | 144,175        |
| Henrico      | 23005        | Taylor Farm Park Shared Use Path                              | CVTA           | \$ 2,088,000       |               | \$           | -         |    |           |              |         |           |         |           | \$  | -              |
| Henrico      | 09446        | Thalbro Street and Maywill Sidewalk(2)                        | CVTA           | Grouped            | \$ 41,254     | \$           | 175,378   | \$ | 108,696   | \$ 48,109    | \$      | 10,044    | \$      | 8,528     | \$  | 216,632        |
| Henrico      | 9321         | Three Chopt Area Park and Road Improvements                   | CVTA           | Grouped            |               | \$           | 1,981     |    |           |              | \$      | 1,981     |         |           | \$  | 1,981          |
| Henrico      | 09108        | VCC Connector   | CVTA           | \$ 400,000         | \$ 61,652     | \$           | 198,631   | \$ | 90,802    | \$ 30,151    | . \$    | 39,937    | \$      | 37,742    | \$  | 260,283        |
| Henrico      | 09286        | Whiteside Road Roundabout                                     | CVTA           | \$ 2,500,000       | \$ 2,457,382  | \$           | 52,731    | \$ | 49,902    | \$ 2,829     | )       |           |         |           | \$  | 2,510,113      |
| Henrico      | 06851        | Wilkinson Bridge Reconstruction                               | CVTA           | \$ 5,965,845       |               | \$           | 2,042,010 |    |           | \$ 922,705   | \$      | 1,119,305 |         |           | \$  | 2,042,010      |
| Henrico      | 09447        | Winfrey Road Pedestrian Improvements(2)                       | CVTA           | Grouped            | \$ 26,750     | \$           | 50,499    | \$ | 3,678     | \$ 21,749    | \$      | 25,072    |         |           | \$  | 77,249         |
| Henrico      | 09285        | Woodman Road Improvements                                     | CVTA           | \$ 4,400,000       |               | \$           | 891,409   | \$ | 425,250   | \$ 251,874   | ļ \$    | 130,856   | \$      | 83,429    | \$  | 891,409        |
| New Kent     | NA           | County Litter Pick-Up   | CVTA           | \$ 60,000          | \$ 52,304     | \$           | 37,428    | \$ | 12,476    | \$ 12,476    | \$      | 12,476    |         | -         | \$  | 89,732         |
| New Kent     | NA           | Bay Transit   | CVTA           | \$ 65,576          |               | \$           | 65,576    | \$ | 16,394    | \$ 16,394    | \$      | 16,394    | \$      | 16,394    | \$  | 65,576         |
| New Kent     | NA           | Route 106 Interchange Improvement Project                     | CVTA           | \$ 174,087         |               | \$           | 69,556    | \$ | -         | \$ 15,043    | \$ \$   | 20,008    | \$      | 34,505    | \$  | 69,556         |
| New Kent     | NA           | ·   | CVTA           | \$ 39,780          | \$ 22,920     | \$           | 55,901    | \$ | 14,521    | \$ 13,793    | \$      | 13,793    | \$      | 13,793    | \$  | 78,821         |
| New Kent     | N/A          | Old Ferry Road Resurfacing                                    | CVTA           | \$ 152,075         |               | \$           | 152,075   |    | -         |              |         | -         | \$      | 152,075   |     | 152,075        |
| Richmond     | 107264       | Paving, Traffic Calming & ADA Infrastructure                  |                | \$ 5,000,000       | \$ 22,016,384 | \$           | 5,372,874 |    | 2,358,131 | \$ 255,716   | 5 \$    | 409,088   | \$      | 2,349,939 |     | 27,389,258     |
| Richmond     | 106121       | Traffic Engineering Division                                  | CVTA           | \$ 3,093,092       | \$ 3,736,024  | \$           | 2,695,981 | \$ | 647,016   | \$ 299,338   | \$ \$   | 814,915   | \$      | 934,712   | \$  | 6,432,005      |

Page 4 of 5 DRAFT



As of June 30, 2024

|              |              |  |                |                    | Previous CVTA |      |            |             | CVTA Expenditures |            |    |            |    |            |                |
|--------------|--------------|--|----------------|--------------------|---------------|------|------------|-------------|-------------------|------------|----|------------|----|------------|----------------|
| Jurisdiction | UPC or other | Project Name                                   | Funding Source | CVTA Appropriation | Expenditures  | FY24 |            | Q1 FY24     |                   | Q2 FY24    |    | Q3 FY24    |    | Y24        | LTD            |
| Richmond     | 106122       | Roadway & Sidewalk Operations and Maintenance  | CVTA           | \$ 3,046,332       | \$ 6,179,927  | \$   | 4,026,450  | \$ 536,2    | 27 \$             | 809,594    | \$ | 1,283,816  | \$ | 1,396,813  | \$ 10,206,377  |
| Richmond     | 106123       | Bridge Maintenance/ Operations                 | CVTA           | \$ 965,001         | \$ 1,370,768  | \$   | 625,063    | \$ 135,4    | 16 \$             | 139,453    | \$ | 62,667     | \$ | 287,527    | \$ 1,995,831   |
| Richmond     | 106120       | ROW Maintenance / Operations                   | CVTA           | \$ 200,000         | \$ 182,566    | \$   | 214,092    | \$ 52,2     | 47 \$             | 36,555     | \$ | 47,170     | \$ | 78,120     | \$ 396,658     |
| Richmond     | 107266       | CIP-Transportation Engineering Division        | CVTA           | \$ 2,747,910       | \$ -          | \$   | 227,957    |             | \$                | -          | \$ | 2,742      | \$ | 225,215    | \$ 227,957     |
| Richmond     | 107265       | Multi-Modal Transportation-Bike, Ped & Transit | CVTA           | \$ 1,987,265       | \$ 2,838,061  | \$   | 2,289,406  | \$ 426,6    | 47 \$             | 339,460    | \$ | 585,923    | \$ | 937,376    | \$ 5,127,467   |
| Richmond     | 108292       | Speed Management Program                       | CVTA           | \$ 500,000         | \$ 114,485    | \$   | 112,290    | \$ 23,4     | 98 \$             | -          |    |            | \$ | 88,792     | \$ 226,775     |
|              |              |  |                | \$ 458,959,044     | \$ 68,652,246 | \$   | 61,704,847 | \$ 13,617,1 | 51 \$             | 11,361,395 | \$ | 16,310,430 | \$ | 20,415,870 | \$ 130,357,094 |

Page 5 of 5 DRAFT



|              |                                       |   |              |  |                      |                  |             |                        |               | Cent                   | rai virginia ira | ansportation Authori |
|--------------|---------------------------------------|---|--------------|--|----------------------|------------------|-------------|------------------------|---------------|------------------------|------------------|----------------------|
|              |                                       |   |              |  |                      |                  |             |                        | Other         |                        |                  |                      |
|              |                                       |   | UPC (N/A if  |  | <b>Estimated Tot</b> | al Pro           | oposed CVTA | <b>Proposed Future</b> | Committed     |                        | Rema             | ining Funds          |
| Jurisdiction | Name                                  | Description                                   | none)        | Type *   | Cost                 |                  | ınds        | CVTA Funds             | Funds         | Notes on other funds   | Neede            |                      |
| Janisaiction | TVallie                               | Grade Seperated Crossing at Vaughan/Archie    | Попс         | Турс   | Cost                 | ı aı             | ilia3       | CVIATAIIAS             | Tarias        | Notes on other rands   | Necae            | .u                   |
|              |                                       | Cannon. Funds used for leverage of other      |              |  |                      |                  |             |                        |               |                        |                  | !                    |
| Ashland      | Vaughan Road Overpass                 | funding.                                      | N/A          | Bridge   | \$ 38,500,0          | 000 s            | 300,000     | \$ -                   | s -           |                        | Ś                | 38,200,000           |
|              | Economic Development Road             | Construct various improvements to support     |              |  | + 33,533,5           | 7                |             | T                      | 7             |                        | т                |                      |
| Ashland      | Improvements                          | economic development.                         | N/A          | Roadway Capacity Expansion                                   | \$ 8,000,0           | 000 \$           | 200,000     | \$ -                   | \$ -          |                        | \$               | 7,800,000            |
|              |                                       | Engineering and constuction of streetscape    | ,            |  | , ,                  |                  | ,           | <u> </u>               |               |                        | 1                |                      |
| Ashland      | England Street Streetscape Project    | improvements.                                 | N/A          | Bicycle/Pedestrian   | \$ 10,000,0          | 000 \$           | 60,000      | \$ -                   | \$ -          |                        | \$               | 9,940,000            |
|              |                                       | Sidewalk along Ashcake Road between Maple     |              |  |                      |                  |             |                        |               |                        |                  |                      |
| Ashland      | Ashcake Road Sidewalk                 | Street and just west of Rt. 1                 | 119072       | Bicycle/Pedestrian   | \$ 4,620,0           | 000 \$           | 20,000      | \$ -                   | \$ 4,600,000  | Smart Scale            | \$               | -                    |
|              |                                       | New roadway connecting Chapman Street to      |              |  |                      |                  |             |                        |               |                        |                  |                      |
| Ashland      | Vaughan Road Extended                 | Jamestown Road                                |              | New Alignment  | \$ 800,0             | 000 \$           | 200,000     | \$ -                   | \$ -          |                        | \$               | 600,000              |
|              | Rt. 1 Widening - Arbor Oak to         | Access management improvements and            |              |  |                      |                  |             |                        |               |                        |                  |                      |
| Ashland      | Ashcake                               | sidewalks                                     | 112042       | Freeway Operation/Safety                                     | \$ 17,598,0          | )56 \$           | 50,000      | \$ -                   | \$ 17,548,056 | RSTP & local funding   | \$               | -                    |
|              |                                       | New position to support CVTA , RTPO and       |              |  |                      |                  |             |                        |               |                        |                  |                      |
| Charles City | Transportation Planning Support       | Transporation activities                      | N/A          | Staffing   | \$ 87,8              | 318 \$           | 87,818      | \$ -                   | \$ -          |                        | \$               |                      |
|              | Dala Garaina / Dala Garaina Barana    | Debt service and debt service reserve for     |              |  |                      |                  |             |                        |               |                        |                  |                      |
| Chesterfield | Debt Service/Debt Service Reserve     | FY24 Bond Issuance of ~\$311M                 | N/A          | Other  | \$ 30,000,0          | 000 \$           | 30,000,000  | \$ -                   | \$ -          |                        | \$               | _                    |
|              | Dullida a Mary Irra yayaya a a ta     | Widening of Bulldog Way for turn lanes in     |              | Deadway Canasity Fynansian                                   |                      |                  |             | <b>.</b>               |               |                        |                  | !                    |
| Goochland    | Bulldog Way Improvements              | conjunction with a new elementray school      | N/A          | Roadway Capacity Expansion                                   | \$ 2,000,0           | 500 \$           | 2,000,000   | \$ -                   | \$ -          |                        | \$               |                      |
| Co colland   | Fairground Rd/Maidens Rd              | Install a simple land records book            | )<br>  N / A | Davin dala aut   | 0.455                | 205 6            | 2 000 000   | ¢.                     | _             | Consent Conta Lavanana | <u>,</u>         | 6.455.005            |
| Goochland    | Roundabout                            | Install a single lane roundabout              | N/A          | Roundabout   | \$ 8,155,8           | 305 \$           | 2,000,000   | \$ -                   | \$ -          | Smart Scale Leverage   | \$               | 6,155,805            |
|              |                                       | Developing concepts for a new road            |              | Intersection Improvement (for realignment, turn lanes, sight |                      |                  |             |                        |               |                        |                  |                      |
| Goochland    | Rockville Rd Concepts                 | realignment                                   | N/A          | distance)  | \$ 2.833             | .50 \$           | 2,833.50    | ς -                    | ا خ           |                        | خ                | _                    |
| Goochland    | Smart Scale Application Assistance    | Application assistance for SSR6               | N/A          | Other  | \$ 4,000             |                  | 4,000.00    |                        | \$ -          |                        | \$               |                      |
| Godernana    | Transportation Project Priority       | A temperature assistance for some             | I I I        | o tile.  | 1,000                | .00 <del>y</del> | 1,000.00    | Ψ                      | Ψ             |                        | 7                |                      |
| Goochland    | Update                                | Developing Transportation CIP                 | N/A          | Other  | \$ 42,518            | .00 \$           | 42,518.00   | \$ -                   | \$ -          |                        | \$               | -                    |
| Goochland    | Rt 522 Crosswalk Study                | Application for mid-block crosswalk           | N/A          | Bicycle/Pedestrian   | \$ 4,632             |                  | 4,632.75    |                        | \$ -          |                        | \$               |                      |
|              | ·                                     |   |              |  |                      |                  |             |                        |               |                        |                  |                      |
|              |                                       | Widen Rt. 360 btwn Wynbrook Ln & Sujen Ct.    |              |  |                      |                  |             |                        |               |                        |                  |                      |
| Hanover      | Rt. 360/Lee Davis Rd                  | and Lee Davis Rd north and south of Rt. 360   | 13551        | Roadway Capacity Expansion                                   | \$ 35,015,8          | 378 \$           | 7,800,000   | \$ -                   | \$ 27,685,440 |                        | \$               | (469,562)            |
|              |                                       |   |              |  |                      |                  |             |                        |               |                        |                  |                      |
|              |                                       | Convert SB shoulder to thru/right-turn lane   |              |  |                      |                  |             |                        |               |                        |                  |                      |
| Hanover      | Rt. 301                               | btwn Atlee Rd & Atlee Station Rd              | N/A          | Roadway Capacity Expansion                                   | \$ 911,3             | 319 \$           | 1,329,858   | \$ -                   | \$ -          |                        | \$               | (418,539)            |
| Hanover      | Rt. 1 & Rt. 30                        | Add signal & turn lanes                       | N/A          | Intersection Improvement                                     | \$ 4,851,5           | 565 \$           | 1,839,091   | \$ 3,440,028           | \$ -          |                        | \$               | (427,554)            |
| Hanover      | Lewistown Rd/Ashcake Rd               | Convert to a roundabout                       | N/A          | Roundabout   | \$ 7,740,8           | 313 \$           | 8,400,479   | \$ -                   | \$ -          |                        | Ś                | (659,666)            |
|              | Atlee Rd / Bus. Rt. 360 / Cold Harbor |   |              |  | + 1,115,1            | · · ·            | 5,100,110   | T                      | 7             |                        | T                | (000,000,            |
| Hanover      | Rd                                    | Convert to a roundabout                       | N/A          | Roundabout   | \$ 5,708,5           | 599 \$           | 5,660,000   | \$ 100,000             | \$ -          |                        | \$               | (51,401)             |
|              |                                       | Widen from 2-4 lanes btwn Bell Creek Rd &     |              |  |                      |                  |             | <u> </u>               |               |                        |                  |                      |
| Hanover      | Pole Green Rd                         | Rural Point Rd                                | 109260       | Roadway Capacity Expansion                                   | \$ 41,870,2          | 223 \$           | 15,318,509  | \$ 6,800,000           | \$ 19,807,246 |                        | \$               | (55,532)             |
|              | Creighton Rd/Creighton                |   |              |  |                      |                  |             |                        |               |                        |                  |                      |
| Hanover      | Pkwy/Walnut Grove Rd                  | Convert to roundabouts                        | N/A          | Roundabout   | \$ 9,188,7           | 779 \$           | 4,355,000   | \$ -                   | \$ 5,558,322  |                        | \$               | (724,543)            |
|              |                                       | Widen from 2-4 lanes btwn Warren Ave. &       |              |  |                      |                  |             |                        |               |                        |                  |                      |
| Hanover      | Atlee Station Rd (Ph. 2)              | Kings Charter Dr.                             | 115195       | Roadway Capacity Expansion                                   | \$ 37,048,2          | 168 \$           | 1,500,000   | \$ 4,300,000           | \$ 31,282,139 |                        | \$               | (33,971)             |
| Hanover      | Rt. 301/54                            | Convert to a roundabout                       | N/A          | Roundabout   | \$ 4,736,5           | 567 \$           | 1,605,000   | \$ 2,919,642           | \$ -          |                        | \$               | 211,925              |
|              | Greenwood Rd / Blanton Rd /           |   |              |  |                      |                  | · · ·       | <u> </u>               |               |                        |                  |                      |
| Hanover      | Ashland Rd                            | Convert to a roundabout                       | N/A          | Roundabout   | \$ 7,499,0           | 000 \$           | 2,129,000   | \$ 3,200,000           | \$ 2,172,625  |                        | \$               | (2,625)              |
|              |                                       | Construct left turn lane from WB Rt. 54 to SB |              |  |                      |                  | ·           |                        |               |                        |                  |                      |
| Hanover      | Rt. 54 / Goddins Hill Rd              | Goddins Hill Rd                               | N/A          | Intersection Improvement                                     | \$ 5,424,0           | 000 \$           | 1,164,000   | \$ 2,835,890           | \$ 1,424,110  |                        | \$               | -                    |
|              |                                       | Widen from 2-4 lanes btwn Kings Charter Dr    |              |  |                      |                  |             |                        |               |                        |                  |                      |
| Hanover      | Atlee Station Rd (Ph. 3)              | & Sliding Hill Rd                             | N/A          | Roadway Capacity Expansion                                   | \$ 40,000,0          | 000 \$           | 7,624,500   | \$ 22,383,270          | \$ 10,017,575 |                        | \$               | (25,345)             |
|              |                                       | Construct left turn lanes at Tammy Ln and     |              |  |                      |                  |             |                        |               |                        |                  |                      |
| Hanover      | Creighton Rd                          | Sledds Lake Rd                                | N/A          | Intersection Improvement                                     | \$ 4,217,0           | 000 \$           | 443,500     | \$ 3,773,500           | \$ -          |                        | \$               | - '                  |

Page 1 of 3



|              |  |  |             |                                    |               |       |                  |        |             |            |          |           | Central  | Virginia Irai | nsportation Authori |
|--------------|--|--|-------------|------------------------------------|---------------|-------|------------------|--------|-------------|------------|----------|-----------|--|---------------|---------------------|
|              |  |  |             |                                    |               |       |                  |        |             |            | Other    |           |  |               |                     |
|              |  |  | UPC (N/A if |                                    | Estimated To  | otal  | Proposed C       | VTA    | Propo       | sed Future | Committ  | ed        |  | Remai         | ning Funds          |
| Jurisdiction | Name                                       | Description  | none)       | Type *                             | Cost          |       | -<br>Funds       |        | _           | Funds      | Funds    |           | Notes on other funds                                       | Neede         |                     |
|              | Atlee Rd / Mechanicsville Elementary       | •  |             | . 100                              |               |       | 0111010          |        |             |            |          |           |  |               |                     |
| Hanover      | School                                     | Elementary School  | N/A         | Intersection Improvement           | \$ 1,822      | 2,000 | \$ 5             | 52,000 | \$          | 1,270,000  | \$       | -         |  | \$            | -                   |
| Hanover      | Meadowbridge Rd / Atlee Rd                 | Intersection improvement TBD   | N/A         | Intersection Improvement           | \$ 15.000     | 0,000 | <u> </u>         | _      | Ś           | 15,000,000 | \$       | -         |  | Ś             | _                   |
| Hanover      | Pouncey Tract Rd / Ashland Rd              | Intersection improvement TBD   | N/A         | Intersection Improvement           |               | 0,000 | <u>'</u><br>\$   | _      | Ś           | 10,000,000 | <u> </u> |           |  | Ś             | _                   |
| Hanover      | Route 360 / Walnut Grove Rd                | Intersection improvement TBD   | N/A         | Intersection Improvement           |               | 0,000 | <del>۲</del>     |        | ۲           | 10,000,000 |          |           |  | ٠<br>د        |                     |
| Hallovel     | Noute 3007 Wallat Grove Na                 | Widen to 4-lanes (End of 4-Ln Sect. to Winns   | IN/A        | mersection improvement             | 3 10,000      | 0,000 | <del>ې</del>     |        | ٦           | 10,000,000 | \$       |           |  | ٦<br>ا        |                     |
| Hanover      | Route 33 (Phase 1)                         | Church Rd)   | N/A         | Roadway Capacity Expansion         | \$ 45,000     | 0,000 | \$               | -      | \$          | 45,000,000 | \$       | -         |  | \$            | -                   |
| Hanover      | Hickory Hill Rd                            | Reconstruct 2-Lane Rd (I-95 to Old Ridge Rd)   | N/A         | Roadway Capacity Expansion         | \$ 6,050      | 0,217 | \$ 3,0           | 00,000 | \$          | _          | \$       | 3,500,000 |  | \$            | (449,783)           |
| Hanover      | Engineering Studies                        | Traffic studies including cooridor studies, conceptual plans, cost estimates, traffic operations and safety analysis to support project development and grant applications | N/A         | Other                              |               | 0,000 |                  | 50,000 |             | 900,000    |          |           |  | ¢             |                     |
| Hallovel     |  | project development and grant applications   | IN/A        |                                    | 3 330         | 0,000 | <del>7</del>     | 30,000 | 7           | 300,000    | ,        |           |  | 7             |                     |
| Hanover      | Trench Widen and Overlay                   | Rehabilitate/resurface various rural secondary roads to include trench widening (on-going, to be funded on an annual basis)  | 120331      | Trench Widen & Pavement<br>Overlay | \$ 8,45       | 9,079 | \$ 10,5          | 00,000 | \$          | 22,500,000 | \$       | -         |  | \$            | (24,540,921)        |
| Hanover      | Bike/Ped. Improvements                     | Match for TAP grant applications   | N/A         | Active Transportation              | \$ 1,92       | 3,382 | \$ 2             | 46,000 | \$          | 900,000    | \$       | 1,750,000 |  | \$            | (3,972,618)         |
|              | "Paper" Streets - Paving &                 | Pave "paper streets" and provide limited on-   |             |                                    |               |       |                  |        |             |            |          |           |  |               |                     |
| Hanover      | Maintenance                                | going maintenance  | N/A         | Paving/Maintenance                 | \$ 3:         | 2,383 | \$ 1             | 50,000 | \$          | -          | \$       | -         |  | \$            | (117,617)           |
| Hanover      | Economic Development Road<br>Improvements  | Construct various improvements to support economic development projects  | N/A         | Economic Development               | \$ 9,000      | 0,000 | \$               | -      | \$          | 9,000,000  | \$       | -         |  | \$            | -                   |
| Hanover      | Railroad X-ing Safety Improvements         | Local match for federal grants   | N/A         | Safety                             | \$ 2,000      | 0,000 | \$ 1             | 00,000 | \$          | _          | \$       | -         |  | \$            | 1,900,000           |
| Hanover      | Vaughan Rd Overpass & Extension            | Local match for federal grants   | N/A         | Safety                             |               | 8,402 |                  | 00,000 | 1           | _          | \$       | _         |  | Ś             | 45,248,402          |
| Tidilovei    | and a second second                        | Funds to be used for "leveraging" in various   | 14/1        |                                    | 7 10,210      | 0,102 | <del>7 1,0</del> |        | 1           |            | 7        |           |  | 7             | 13,2 10, 102        |
| Hanover      | Leveraging                                 | grant programs   | N/A         | Other                              | \$ 9,000      | 0,000 | \$               | -      | \$          | 9,000,000  | \$       | -         |  | \$            | _                   |
| Henrico      | Countywide Pedestrian Improvements         | Design & construct bicycle, pedestrian & transit stop improvements   | N/A         | Bicycle/Pedestrian                 | \$ 5,000      | 0,000 | \$ 5,0           | 00,000 | \$          | -          | \$       | -         | This funding will be used to leverage grants when feasible | \$            | _                   |
| Henrico      | Connector Trails                           | Design & construct shared use paths both adjacent to roadways & on new alignment   | N/A         | Bicycle/Pedestrian                 | \$ 5.000      | 0,000 | \$ 5.0           | 00,000 | Ś           | -          | \$       | _         | This funding will be used to leverage grants when feasible | Ś             | -                   |
| Henrico      | Pavement Reclamation                       | Full depth pavement replacement to include roadway widening and ditch adjustments  | N/A         | Paving                             |               | 0,000 |                  | 00,000 |             | _          | \$       | _         |  | \$            | -                   |
| Henrico      | Traffic Calming                            | Roadway modifications & enhancements to control speeds & improve safety  | N/A         | Safety                             |               |       |                  | 00,000 |             | -          | \$       | -         | Supports the Structural Traffic Calming Program            | \$            | _                   |
| Henrico      | Countywide Engineering Feasibility Studies | Planning & Preliminary Engineering for roadway improvements  | N/A         | Operations/Maintenance             | <b>\$</b> 500 | 0,000 | \$ 5             | 00,000 | Ś           | _          | \$       | -         | Recurring CIP Project -<br>Supports Project Pipeline       | Ś             | -                   |
| Henrico      | Roadway Safety Studies                     | Corridor safety studies to identify bike/ped/vehicle safety improvements   | N/A         | Safety                             |               |       |                  | 00,000 |             | _          | \$       |           | Supports transportation project pipeline                   | \$            | _                   |
| Henrico      | Greenwood Road Improvements                | Phase I - Woodman Rd to Branch Rd  | 104148      | Safety                             | TBD           | ,     |                  | 00,000 | 1           | _          | Ś        | _         |  | TBD           |                     |
| Henrico      | Magellan Pkwy                              | Funding for bridge and roadway extension   |             | Bridge                             | TBD           |       |                  | 00,000 | <b>+</b>    |            | \$ 2     | 3,122,000 |  | TBD           |                     |
|              | Richmond-Henrico Tpke - Southern           |  |             |                                    |               |       |                  |        |             |            |          |           |  |               |                     |
| Henrico      | Section                                    | Additional funding for construction  | N/A         | Roadway Reconstruction             | TBD           |       | Ş 2,0            | 00,000 | <b> </b> \$ | -          | \$ 2     | 1,409,000 |  | TBD           |                     |

Page 2 of 3



|                      |  |   |             |                                |                        |           |           |                 |          |            | Centi                | ai viigiilla ITalis | sportation Authori |
|----------------------|--|---|-------------|--------------------------------|------------------------|-----------|-----------|-----------------|----------|------------|----------------------|---------------------|--------------------|
|                      |  |   |             |                                |                        |           |           |                 | Other    |            |                      |                     |                    |
|                      |  |   | UPC (N/A if |                                | <b>Estimated Total</b> | Proposed  | CVTA      | Proposed Future | Commi    | tted       |                      | Remain              | ing Funds          |
| Jurisdiction         | Name   | Description                                   | none)       | Type *                         | Cost                   | Funds     |           | CVTA Funds      | Funds    |            | Notes on other funds | Needed              |                    |
|                      |  |   | iioiio)     | . 100                          |                        | - Ciricio |           |                 |          |            |                      |                     |                    |
|                      | Three Chant Bood                                   | Additional funding for construction           |             | Deadway Reconstruction         |                        |           |           | A               |          | 22 642 222 |                      |                     |                    |
| Henrico              | Three Chopt Road                                   | Additional funding for construction           | N/A         | Roadway Reconstruction         | TBD                    | \$ 5,     | 5,000,000 | \$ -            | \$       | 30,648,000 |                      | TBD                 |                    |
|                      |  | Line item to cover construction phase cost    |             |                                |                        |           |           |                 |          |            |                      |                     |                    |
| Henrico              | Construction Contingency Funding                   | overruns                                      | N/A         | Other                          | \$ 2,500,00            | ) \$ 2,   | 2,500,000 | \$ -            |          |            |                      | \$                  | -                  |
|                      |  |   |             |                                |                        |           |           |                 |          |            |                      |                     |                    |
|                      | Plum Point Draignage Improvements                  | Engineering for roadway drainage              |             |                                |                        |           |           |                 |          |            |                      |                     |                    |
| New Kent             | PE Only  | improvement in the Plum Point Community       | N/A         | Drainage                       | \$                     | - \$      | 80,000    | \$ -            | \$       | -          |                      | \$                  | (80,000)           |
|                      | Plum Point Draignage Improvements                  | Roadway drainage improvements in the Plum     |             |                                |                        |           |           |                 |          |            |                      |                     |                    |
| New Kent             | Construction                                       | Point Community.                              | N/A         | Drainage                       | \$                     | - \$      | 200,000   | \$ -            | \$       | -          |                      | \$                  | (200,000)          |
|                      |  |   |             | Intersection Improvement (for  |                        |           |           |                 |          |            |                      |                     |                    |
|                      | Marketplace Drive Intersection                     | Traffic light installation and and road       |             | realignment, turn lanes, sight |                        |           |           |                 |          |            |                      |                     |                    |
| New Kent             | Improvements                                       | improvements                                  | N/A         | distance)                      | \$                     | - \$      | 300,000   | \$ -            | \$       | -          |                      | \$                  | (300,000)          |
|                      |  |   |             | Intersection Improvement (for  |                        |           |           |                 |          |            |                      |                     |                    |
|                      | Courthouse Road/Kentland Trail                     |   |             | realignment, turn lanes, sight |                        |           |           |                 |          |            |                      |                     |                    |
| New Kent             | Intersection Improvements                          | Roundabout Design and Engineering             | N/A         | distance)                      | \$                     | - \$      | 125,000   | \$ -            | \$       | -          |                      | \$                  | (125,000)          |
|                      |  |   |             | Intersection Improvement (for  |                        |           |           |                 |          |            |                      |                     |                    |
|                      | Kentland Trail/ Colonial Downs                     |   |             | realignment, turn lanes, sight |                        |           |           |                 |          |            |                      |                     |                    |
| New Kent             | Parkway Intersection Improvements                  | Roundabout Design and Engineering             | N/A         | distance)                      | \$                     | - \$      | 125,000   | \$ -            | \$       | -          |                      | \$                  | (125,000)          |
|                      |  | Expand bridge by one lane in each direction - |             |                                |                        |           |           |                 |          |            |                      |                     |                    |
| New Kent             | Rt. 106 Bridge Widening                            | design and engineering                        | N/A         | Bridge                         | \$                     | - \$      | 125,000   | \$ -            | \$       | -          |                      | \$                  | (125,000)          |
|                      |  | Sidewalks along Rt. 33 from Farmers Drive to  |             |                                |                        |           |           |                 |          |            |                      |                     |                    |
| New Kent             | Sidewalks in Eltham                                | Bridge - Design and Engineering               | N/A         | Other                          | \$                     | -   \$    | 50,000    | \$ -            | \$       | -          |                      | \$                  | (50,000)           |
|                      | Bottoms Bridge Park & Ride                         |   |             |                                |                        |           |           |                 |          |            |                      |                     |                    |
|                      | Expansion - add bus shelter and bike               |   |             |                                |                        |           |           |                 |          |            |                      |                     |                    |
| New Kent             | racks  | Park and Ride construction                    | N/A         | Transit                        | \$                     | -   \$    | 85,000    | \$ -            | \$       | -          |                      | \$                  | (85,000)           |
| New Kent             | Transportation Engineering                         | County Wide                                   | N/A         | Operations/Maintenance         | \$                     | - \$      | 200,000   |                 | \$       | _          |                      | \$                  | (200,000)          |
|                      |  | · ·   |             |                                | γ<br>-                 | 7         |           |                 |          |            |                      | 4                   |                    |
| New Kent             | Project Management                                 | County Wide                                   | N/A         | Staffing                       | \$                     | -   \$    | 75,000    | \$ -            | \$       | -          |                      | \$                  | (75,000)           |
|                      | Sidewalks/Streetscape improvments                  |   |             | Cafaty                         |                        |           | 100.000   |                 |          |            |                      |                     | (4.00.000)         |
| New Kent             | in Providence Forge                                | Project Development. Design/Engineering       | N/A         | Safety                         |                        | \$        | 100,000   |                 |          |            |                      | \$                  | (100,000)          |
|                      |  |   |             |                                |                        |           |           |                 |          |            |                      |                     |                    |
| New Kent             | County-wide Roadside Litter Pick-up                | Pick up litter along road ROW                 | N/A         | Operations/Maintenance         |                        | \$        | 68,000    |                 |          |            |                      | \$                  | (68,000)           |
|                      | 0. 55=1  |   |             | 0. 50                          |                        |           |           |                 |          |            |                      |                     | ()                 |
| New Kent             | Staff Time and Project Management                  | No set along at their times to see and founds | N/A         | Staffing                       | <b>A</b>               | \$        | 33,000    | <u> </u>        | <i>A</i> |            |                      | \$                  | (33,000)           |
| Powhatan             | TBD  | No set plans at this time to spend funds      | N/A         |                                | <b>\\$</b>             | -   \$    | -         | \$ -            | \$       | -          |                      | \$                  |                    |
| Dialogo a a d        | Citywide Paving, Traffic Calming, ADA              |   | NI/A        | Constitute / Maintanana        |                        |           |           | <b>.</b>        | _        |            |                      | <u>,</u>            | (F 000 000)        |
| Richmond             | Infrastructure & Staff                             | City Wide 9 Districts                         | N/A         | Operations/Maintenance         | \$                     |           | 5,000,000 |                 | \$       |            |                      | \$                  | (5,000,000)        |
| Richmond             | Traffic Engineering Division                       | City Wide 9 Districts                         | N/A         | Safety                         | <b>\$</b>              | - 5 3,    | ,863,090  | <del>-</del>    | Ş        | -          |                      | Ş                   | (3,863,090)        |
| Dichmond             | Roadway & Sidewalk Operations, Maintenance & Staff | City Wide 9 Districts                         | NI/A        | Operations/Maintenance         | ے ا                    | ٠,        | 750,000   | <mark></mark>   | ے ا      |            |                      | ے                   | (2.750.000)        |
| Richmond<br>Richmond | ROW Maintenance / Operations                       | City Wide 9 Districts  City Wide 9 Districts  | N/A<br>N/A  | Operations/Maintenance         | \$                     |           | 200,000   |                 | \$       |            |                      | ۶<br>c              | (3,750,000)        |
| Richmond             | Bridge Maintenance/ Operations                     | Capital Improvement Program                   | N/A         | Operations/Maintenance         | \$                     |           | 965,001   |                 | \$       | -          |                      | ¢                   | (965,001)          |
| Meninona             | Multimodal Transportation Planning,                | <u> </u>                                      | 13/ 🗥       | Operations/ Maintenance        | 7                      | - ب<br>ا  | 303,001   |                 | ٧        | -          |                      | ۲                   | (303,001)          |
| Richmond             | Staff, Bike, Ped & Transit                         | City Wide 9 Districts                         | N/A         | Bicycle/Pedestrian             | ١                      | _   ¢ 2   | 2,500,000 | ¢               | ځ        |            |                      | ¢                   | (2,500,000)        |
| THE ITHOUGH          | Transportation Engineering Division-               | City Wide 5 Districts                         | 14//1       | Dicycle/1 caestrian            | -                      | ۷ کر      | .,500,000 | <del>-</del>    | 7        |            |                      | 7                   | (2,300,000)        |
| Richmond             | CIP  | Citywide Projects: Commerce Rd                | N/A         | Safety                         | S                      | _   5 1   | ,571,909  | \$ -            | Ś        | _          |                      | Ś                   | (1,571,909)        |
| Richmond             | Speed Management Program                           | Citywide Projects  Citywide Projects          | N/A         | Safety                         | Ś                      |           | 633,000   |                 | \$       |            |                      | Ś                   | (633,000)          |
|                      | 1-1  | 1 ,   | 1 '         | ,                              | ۲ -                    | ~         | 333,000   | <u>T</u>        | ۲ ا      |            | l                    | 7                   | (333,000)          |

507,013,037 \$ 157,287,739 \$ 173,322,330 \$ 208,524,513 \$ 58,057,455

Page 3 of 3

<sup>\*</sup> If Type is "Staffing" then only list cost of position directly related to transportation tasks - not including fringe/overhead, etc.

#### CVTA FINANCE COMMITTEE AGENDA 8/14/24; ITEM 1.

## **Henrico County - Request to Shift Regional Fund Allocations**

# **Central Virginia Transportation Authority**

**BACKGROUND:** At its April 28, 2023 regular meeting, the Central Virginia Transportation Authority approved a Standard Project Agreement (SPA) between the CVTA and Henrico County allocating funds for the CVTA Project ID numbers 0008, 0009, 0010, 0011, 0012, 0013 and 0014 (described below), in the total amount of \$35,819,905, for purposes of project execution, subject to review and approval in accordance with CVTA policies and procedures.

- CVTA-0008 #FLT Park St (Segment 6C)
- CVTA-0009 #FLT Lakeside Community Trail Ph 1 (Segment 6D.1)
- CVTA-0010 #FLT Lakeside Community Trail Ph 2 (Segment 6D.2)
- CVTA-0011 #FLT Lakeside Community Trail Ph 3 (Segment 6D.3)
- CVTA-0012 #FLT Brook/Hilliard Road Diet (Segment 6E)
- CVTA-0013 #FLT Villa Park Phase (Segment 6G)
- CVTA-0014 #FLT Longdale Trail (Segments 7A 7C.1)

These seven project segments were approved in bulk, as each section represented a portion of the Fall Line that Henrico County was developing concurrently. As the development of the Henrico segments has progressed, construction plans and schedules have necessitated a shift in funding between the seven segments so that progress can continue as planned.

Henrico County is requesting a shift in CVTA Regional funds between several of the previously funded Fall Line Trail segments. The total allocation amount of \$35,819,905 is not proposed to change.

The details of the request are:

- CVTA-0009 #FLT-Lakeside Community Trail Phase 1 shift \$462,000 to this phase from CVTA-0014 Revised total CVTA allocation \$858,504
- CVTA-0011 #FLT-Lakeside Community Trail Phase 3 \$497,000 to this phase from CVTA-0014 Revised total CVTA allocation \$3,570,000
- CVTA-0014 #FLT-Longdale Trail Shift \$959,000 from this phase to CVTA-0009 and CVTA-0011 - Revised total CVTA allocation - \$25,132,000

**REQUESTED ACTION:** Motion to recommend CVTA approval of a revised Appendix A for this grouped project that reflects the updated funding allocation split as proposed by Henrico County.

**CVTA SAMPLE RESOLUTION**: The following resolution is presented for Central Virginia Transportation Authority approval:

**Resolved,** that the Central Virginia Transportation Authority (CVTA) approves a revised Appendix A for the grouped Fall Line standard project agreement that reflects the updated funding allocation split as proposed by Henrico County.